Operation DarkCasino: In-depth analysis of recent attacks by APT group Evilnum

Fuying Laboratory :

I. Overview

Recently, NSFOCUS's Fuying Lab captured a series of phishing campaigns targeting European countries. These activities are mainly aimed at online gambling platforms, and the goal is to steal the transaction credentials of service providers and consumers by attacking the active online transaction behavior behind such services, and then obtain illegal profits.

Through in-depth analysis, Fuying Lab determined that this series of activities is a continuation of the recent attack activities of the APT organization Evilnum (http://blog.nsfocus.net/agentvxapt-evilnum/). Compared with previous activities, the Evilnum attackers inherited their representative attack methods in this operation, but used more diverse attack processes and complex attack components, and enabled two new Trojan programs, DarkMe and PikoloRAT, Demonstrated its high tool development ability, process design ability and rich experience in offensive and defensive confrontation. At the same time, due to the obvious differences in the design ideas and specific implementations of different attack processes, Fuying Lab believes that multiple attackers participated in this operation at the same time.

By extracting and combining the keywords of the attack target and the main Trojan program, Fuying Lab named the Evilnum operation DarkCasino. The operation shows that Evilnum is still primarily targeting online trading platforms and is able to quickly spot cybercrime opportunities and execute attacks.

As of the time of the report, the DarkCasino operation was still ongoing.

2. Organizational Information

Evilnum is an APT group discovered in 2018, active in the UK and EU countries, mainly targeting financial technology companies, with the purpose of stealing corporate or personal account funds by stealing transaction credentials. The group name Evilnum comes from the Trojan of the same name, also known as DeathStalker by Kaspersky.

Evilnum's representative attack method is to disguise malicious programs as customer identification documents, deceive the staff of financial companies to run these programs, and then obtain high-value information on the victim's host by implanting spyware Trojans.

Evilnum has strong development capabilities and can design complex attack processes and attack components. NSFOCUS Fuying Lab has captured and disclosed the organization's highly complete attack process and a stub-type Trojan, AgentVX.

3. Impact analysis

The analysis found that the victims of Evilnum's operation were mainly distributed in European countries in the Mediterranean region and related countries such as Canada, Singapore, and the Philippines. Its direct attack targets included online casino platforms, consumers in various countries using such platforms, and online casinos. other persons involved in the above transactions.

In the discovered attack flow, Evilnum uses the following string as the decoy filename:

Decoy filename offer deal visa 2022.lnk offer crypto casino.scr Scatters Casino offers Daily Promotions.pif new casino crypto.com

Promo CPL CPA Traffic.com PayRedeemUpdateIntegration19052022.scr DOCUMENTATION AGREEMENTS S CONSULTING INTEGRATION.pif

The Scatters Casino in the above content is an online casino operated by the Maltese company Gammix Limited. These decoy documents try to disguise themselves as online transaction proofs or advertising service promotion documents to attack the operators of scatters, while also trying to disguise themselves. Promotional advertisements for scatters to attack users of scatters, thereby enabling Evilnum attackers to obtain transaction credentials or related information held on these targets' hosts.

According to statistics on the sources of various decoy documents, Fuying Lab found that the victims of this DarkCasino activity are widely distributed in Malta, Poland, Cyprus, Armenia, Spain, Switzerland, France, Ireland and other European countries, as well as Canada, Israel and even Singapore, the Philippines and other non-European countries:



Figure 3.1 Distribution of victims of Operation DarkCasino

It can be found that the geographical location of the victims is centered on Malta and radiates to many countries that may use the services of the scatters website.

The online casino platform of scatters was established in 2019 and has expanded rapidly. Currently, scatters claims that its online casino service has a prize pool worth 230 million euros, which may be the main reason why Evilnum is targeting it in this operation.

Additionally, some information suggests that Operation DarkCasino may be part of a larger and more persistent cyber attack campaign. IoC correlation clues show that some of Evilnum's assets can be linked to a cyber-attack campaign targeting cryptocurrency-related trading platforms and users starting in the second half of 2021 and continuing into early 2022. In this activity, the attackers mainly delivered a large number of ParallaxRAT and NetWire Trojans with signatures to steal the information of the target host, and its main impact targets are mainly concentrated in European countries. Although the decoy forms and network resources used by the attackers in this activity are related to the DarkCasino operation to a certain extent, Fuying Lab has not obtained direct evidence to prove that this activity is also carried out by Evilnum, the attacker may be in the form of cooperation Borrow Evilnum assets and join them in action.

4. Analysis of Attack Process

In this operation, the attackers of the Evilnum group mainly created three different attack processes. The three types of processes start with different types of decoy files, obtain steganographic images by accessing public resources or

compromised sites, extract the contents of the DarkMe Trojan payload, and then load and execute them in different ways.

4.1 Attack Process A

This is the earliest type of attack process implemented by Evilnum attackers, and it is also the process with the highest component complexity. The earliest date of discovery of the critical component is May 2.

When researching different components, we found that the attack flow contains two variants, namely flow A1, which is created on April 28, and obtains content from a network location; and one created on May 1, which does not require Internet access to download content. process A2. The actual implementation of both variants is similar.

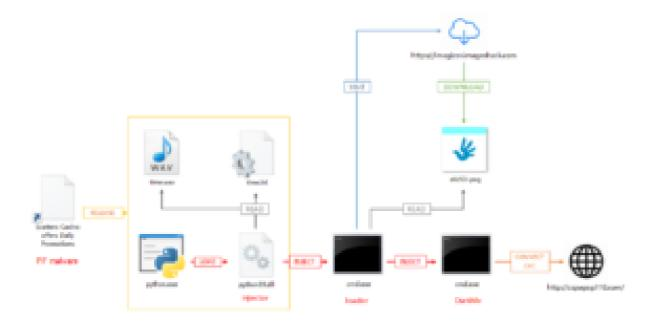


Figure 4.1 DarkCasino attack process A

The figure is a diagram of the process A1. This process is very similar to the AgentVX attack activity of the Evilnum organization (http://blog.nsfocus.net/agentvxapt-evilnum/) disclosed by Fuying Lab earlier. And the composition of the DarkMe Trojan.

After the InstallShield program disguised as a PIF file is started, it will execute the general process of the installation program, release the built-in files in the system %TEMP% directory, and run the legitimate program python.exe in it.

After python.exe is started, it will run the python39.dll program carrying malicious code in the form of side loading, thereby starting a piece of shellcode.

The function of the malicious shellcode in python39.dl is to read the time.wav file in the same directory, decrypt and extract the next-stage shellcode code, then start the cmd.exe puppet process and inject the next-stage shellcode into it. A url address string read from time.ini is written into the cmd.exe puppet process as the startup parameter of the shellcode.

The shellcode in the cmd.exe puppet process will obtain a steganographic image from the above url address, and extract the third-stage shellcode from the image through the built-in image processing module and run it.

The third stage shellcode will try to inject the built-in DarkMe Trojan into another cmd.exe puppet process to run. The DarkMe Trojan communication CnC is cspapop110.com.

4.2 Attack Process B

This is a type of attack process that was first observed on May 9, and related documents show that the process was constructed on May 3.

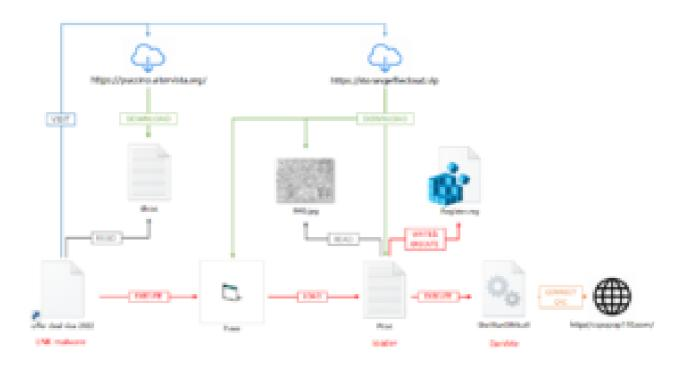


Figure 4.2 DarkCasino attack process B

The figure above is an illustration of Process B. During this process, the attackers followed the organization's consistent thinking, by delivering a shortcut decoy file with malicious mshta instructions, accessing the controlled wordpress site to obtain subsequent instruction codes and running them.

The key stage of this process lies in the three files P.exe, PI.txt and IMG.jpg obtained by visiting the second stage site. After being loaded by P.exe, the main loader Trojan PI.txt will extract the hidden executable file ShellRunDllVb.dll in IMG.jpg, and register the dll file as a system component by creating a registry file named Register.reg {A762B0C7 -5244-4B3E-ADED-D549E9CEA39E}. The loader Trojan finally executes the component through the rundll32 /sta command.

The final execution of the above operation is a spy Trojan program named DarkMe, and the communication CnC is cspapop110.com.

4.3 Attack Process C

The Evilnum attackers added a more streamlined process on May 19.

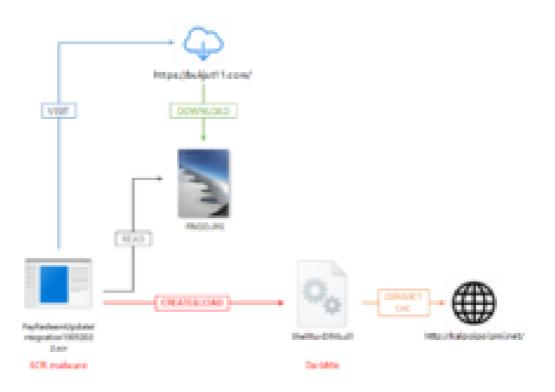


Figure 4.3 DarkCasino attack process C

The above figure is an illustration of process C. The process is initiated by a loader Trojan disguised as an scr file. The Trojan obtains a steganographic image by directly accessing the built-in url link, then extracts the ShellRunDllVb.dll file and loads it for execution. The dll file is also the DarkMe Trojan, and the communication CnC is kalpoipolpmi.net.

5. Component Analysis

In this operation, Evilnum mainly used a new type of self-made Trojan program. Fuying Lab named it DarkMe through a special string in the Trojan program.

In addition, Fuying Lab discovered another new type of Trojan program closely related to Evilnum's operation during association analysis, and named it PikoloRAT through a special string in it.

5.1 DarkMe

DarkMe is a VisualBasic spy trojan developed by Evilnum attackers and used in various attack flows. The initial version of DarkMe appeared on September 25, 2021, and 5 versions have been iterated so far.

DarkMe's communication capabilities are implemented through a public WinSock32 module (http://leandroascierto.com/blog/winsock32/). This module performs socket communication with the server in the form of window information by creating a window named SOCKET_WINDOW.

On the basis of this module, the DarkMe Trojan has successively added a large number of functional codes, making it gradually evolve from a downloader Trojan to a stub-type Trojan with spyware capabilities.

5.1.1 Function

Since the function codes of different versions of DarkMe are different, the V5 version of the Trojan program (ShellRunDllVb.dll) that appeared in this operation is described here.

After the Trojan runs, it first collects host information and sends it to CnC. The information collected by the V4 version includes the geographical location abbreviation of the host computer, the full name of the country, the computer name, the user name, the anti-virus software list, the Trojan horse mark and the title of the foreground window. These information are separated by the fixed separator 0x3F, and a fixed The string "92" forms the online information and sends it to the CnC terminal.

Figure 5.1 DarkMe online traffic

DarkMe implements several modules to support various espionage functions. One of the main modules is named clsfile and is used to implement file operations under CnC control. The CnC control command is given by the first 6 bytes of the communication content. The corresponding operations of each command are as follows:

instruction Function

| STRFLS Traverse the specified directory to get the directory structure |
|------------------------------------------------------------------------------------------------------------|
| |
| STRFL2 Traverse the specified directory to obtain the directory structure, support large directories |
| SHLEXE execute cmd command |
| RNMFIL Rename the specified file |
| DELDEL delete the specified file |
| DIRMAP Create the specified directory |
| DELMAP delete the specified directory |
| SEITUS write to the specified file |
| SEITUD read the specified file |
| ZIPALO write compressed file |
| FRIKAT Write registry startup key |
| COPALO Copy the specified file |
| PASALO Paste the specified file |

Table 5.1 DarkMe command comparison table

In addition, DarkMe also integrates a set of public code (https://forums.codeguru.com/showthread.php?15579-Save-Screen-Capture-output-to-a-file) to realize the screenshot function.

| P junch ling: >>> Private Price 1, 1, 1, 1288884, Leptorebiolog(arg_C, arg_34, arg_34, arg_18, arg_18, arg_13, arg_18, arg_13, arg_18, arg_13, arg_18, arg_13, arg_13, arg_13, arg_13, arg_13, arg_13, arg_33, ar | * Departding on the value of Olient get the proper device contact. | | |
|--------------------------------------------------------------------------------------------------------------------------------------------------------------------------------------------------------------------------------------------------------------------------------------------------------------------------------------------------------------------------------------------------------------------------------------------------------------------------------------------------------------------------------------------------------------------------------------------------------------------------------------------------------------------------------------------------------------------------------------------------------------------------------------------------------------------------------------------------------------------------------------------------------------------------------------------------------------------------------------------------------------------------------------------------------------------------------------------------------------------------------------------------------------------------------------------------------------------------------------------------------------------------------------------------------------------------------------------------------------------------------------------------------------------------------------------------------------------------------------------------------------------------------------------------------------------------------------------------------------------------------------------------------------------------------------------------------------------------------------------------------------------------------------------------------------------------------------------------------------------------------------------------------------------------------------------------------------------------------------------------------------------------------------------------------------------------------------------------------------------------------|--------------------------------------------------------------------|------|-----------------------------------------------------------------------|
| Note , erg_3C1 *11803488 Note 27 Dim var, 5C Active control for (non-flaws), includes Note 27 Dim var, 5C Active control for (non-flaws), includes Note 27 Dim var, 5C Active control for (non-flaws), includes Note 27 Dim var, 5C Active control for (non-flaws), includes Note 27 Dim var, 5C Active control for (non-flaws), includes Note 27 Dim var, 5C Active control for (non-flaws), includes Note 28 Lac, 118054451, var, 5B + ** Note 28 Lac, 118054451, var, 5B + ** Note Dim var, 5C + ** Lac, 118054451, var, 5B + ** Note Dim var, 5C + ** Lac, 118054451, var, 5B + ** Note Dim var, 5C + ** Dim var, 5C + ** Note Dim var, 5C + ** Dim var, 5C + ** Note Dim var, 5C + ** Dim var, 5C + ** Note Dim var, 5C + ** Dim var, 5C + ** Note Dim var, 5C + ** Dim var, 5C + ** Note Dim var, 5C + ** Dim var, 5C + ** Note Dim var, 5C + ** Dim var, 5C + ** Note Dim var, 5C + ** </th <th></th> <th>26</th> <th>Private Proc 3.2 USHAMMA Capturohitelan(arg 5, arg 58, arg 54, arg 58</th> | | 26 | Private Proc 3.2 USHAMMA Capturohitelan(arg 5, arg 58, arg 54, arg 58 |
| bit Start Sta | | | |
| * Structure 10 1 arr, 118/3442 var, 8 - ** Bod 8 10 1 arr, 118/3442 var, 8 - ** * Constant a memory builde-content for the const phoness. 10 1 arr, 118/3442 var, 8 - ** * Constant a memory builde-content for the const phoness. 10 1 arr, 118/3442 var, 8 - ** * Constant a memory builde-content for the const phoness. 10 1 arr, 118/3442 var, 41 - ** * Constant a memory builde-content for the constant for the const | | 77 | |
| Int if 71 1 is 1180.0000 and - 0 *** ''track a memory device context for the copy process. 10 1 is 1180.0000 and - 0 *** ''track a memory device context for the copy process. 10 1 is 1180.0000 and - 0 *** ''track a memory device context for the copy process. 10 1 is 1180.0000 and - 0 *** ''track a memory device context for the copy process. 10 1 is 1180.0000 and - 0 *** ''track a memory device context for the copy process. 10 1 is 1180.0000 and - 0 *** ''track a memory device context for the copy process. 10 1 is 1180.0000 and - 0 *** ''track a memory device context for the copy process. 10 1 is 1180.0000 and - 0 *** ''track a memory device context for the copy process. 10 1 is 1180.0000 and - 0 *** ''track a memory device context for the copy process. 10 1 is 1180.0000 and - 0 *** ''track a memory device context for the copy process. 10 1 is 1180.0000 and - 0 *** ''track a memory device context for the copy process. 10 1 is 1180.0000 and - 0 *** ''track a memory device context for the copy process. 10 1 is 1180.0000 and - 0 *** ''track and process. 10 1 is 1180.0000 and - 0 *** ''track and process. 10 1 is 1180.0000 and - 0 *** ''track and prothe context for the for the copy prothe context for the c | | | |
| 10 1ac_13804475 68 1ac_13804475 68 1ac_13804475 10 1ac_13804475 68 1ac_14804475 68 1ac_14804475 10 1ac_14804475 68 1ac_14804475 68 1ac_14804475 10 1ac_14804485 var_455 *** 10 1ac_14804465 var_4504 *** 10 1ac_14804465 | | | |
| ************************************ | end 1 | | |
| https://www.science/second/second/second/second/second/second/second/second/second/second/second/second/second/second/second/second/second/second/second/second/second/second/second/second/second/second/second/second/second/second/second/second/second/second/second/second/second/second/second/second/second/second/second/second/second/second/second/second/second/second/second/second/second/second/second/second/second/second/second/second/second/second/second/second/second/second/second/second/second/second/second/second/second/second/second/second/second/second/second/second/second/second/second/second/second/second/second/second/second/second/second/second/second/second/second/second/second/second/second/second/second/second/second/second/second/second/second/second/second/second/second/second/second/second/second/second/second/second/second/second/second/second/second/second/second/second/second/second/second/second/second/second/second/second/second/second/second/second/second/second/second/second/second/second/second/second/second/second/second/second/second/second/second/second/second/second/second/second/second/second/second/second/second/second/second/second/second/second/second/second/second/second/second/second/second/second/second/second/second/second/second/second/second/second/second/second/second/second/second/second/second/second/second/second/second/second/second/second/second/second/second/second/second/second/second/second/second/second/second/second/second/second/second/second/second/second/second/second/second/second/second/second/second/second/second/second/second/second/second/second/second/second/second/second/second/second/second/second/second/second/second/second/second/second/second/second/second/second/second/second/second/second/second/second/second/second/second/second/second/second/second/second/second/second/second/second/second/second/second/second/second/second/second/second/second/second/second/second/second/second/second/second/second/second/second/second/second/ | · Create a memory limites worked the the costs accesses | | |
| "Construct for the second production of the thermose tool 10 100 100 100 100 100 100 100 100 100 100 100 100 100 100 100 100 100 100 100 100 100 100 100 100 100 100 100 100 100 100 100 100 100 100 100 100 100 100 100 100 100 100 100 100 100 100 100 100 100 100 100 100 100 100 100 100 100 100 100 100 100 100 100 100 100 100 100 100 100 100 100 100 100 100 100 100 100 100 100 100 100 100 100 100 100 100 100 100 100 100 100 100 100 100 100 100 100 100 100 100 100 100 100 100 100 100 100 100 100 100 100 100 100 100 100< | | | |
| Index + Creat/Converting(bCDs: Endition: respirite) III IIII (1803488: Ver 400 + Ve | | | |
| bitsgifter = Select/Digret(>COMenory index) H List_13854408 List_13854408 List_13854408 * Select/Digret(>Comenory index) H List_13854408 * Select/Digret(>Rel * Select/Digret() Select/Digret(>Comenory index) H List_13854408 * var_8008 * Select/Digret() Select/Digret(>Comenory index) H List_13854408 * var_8008 <th>Holes - CreateCompation/HenathdClass Mathdas, HengelCes1</th> <th></th> <th></th> | Holes - CreateCompation/HenathdClass Mathdas, HengelCes1 | | |
| * Set Screen progettes Bit Let_12804008. Safe Let_1280400 RestrictionScient ConferenceScient/Scient/Scient/Scient/Scient/Scient/Scient/Scient/Scient/Scient/Scient/Scient/Scient/Scient/Scient/Scient/Scient/Scient/Scient/Scient/Scient/Scient/Scient/Scient/Scient/Scient/Scient/Scient/Scient/Scient/Scient/Scient/Scient/Scient/Scient/Scient/Scient/Scient/Scient/Scient/Scient/Scient/Scient/Scient/Scient/Scient/Scient/Scient/Scient/Scient/Scient/Scient/Scient/Scient/Scient/Scient/Scient/Scient/Scient/Scient/Scient/Scient/Scient/Scient/Scient/Scient/Scient/Scient/Scient/Scient/Scient/Scient/Scient/Scient/Scient/Scient/Scient/Scient/Scient/Scient/Scient/Scient/Scient/Scient/Scient/Scient/Scient/Scient/Scient/Scient/Scient/Scient/Scient/Scient/Scient/Scient/Scient/Scient/Scient/Scient/Scient/Scient/Scient/Scient/Scient/Scient/Scient/Scient/Scient/Scient/Scient/Scient/Scient/Scient/Scient/Scient/Scient/Scient/Scient/Scient/Scient/Scient/Scient/Scient/Scient/Scient/Scient/Scient/Scient/Scient/Scient/Scient/Scient/Scient/Scient/Scient/Scient/Scient/Scient/Scient/Scient/Scient/Scient/Scient/Scient/Scient/Scient/Scient/Scient/Scient/Scient/Scient/Scient/Scient/Scient/Scient/Scient/Scient/Scient/Scient/Scient/Scient/Scient/Scient/Scient/Scient/Scient/Scient/Scient/Scient/Scient/Scient/Scient/Scient/Scient/Scient/Scient/Scient/Scient/Scient/Scient/Scient/Scient/Scient/Scient/Scient/Scient/Scient/Scient/Scient/Scient/Scient/Scient/Scient/Scient/Scient/Scient/Scient/Scient/Scient/Scient/Scient/Scient/Scient/Scient/Scient/Scient/Scient/Scient/Scient/Scient/Scient/Scient/Scient/Scient/Scient/Scient/Scient/Scient/Scient/Scient/Scient/Scient/Scient/Scient/Scient/Scient/Scient/Scient/Scient/Scient/Scient/Scient/Scient/Scient/Scient/Scient/Scient/Scient/Scient/Scient/Scient/Scient/Scient/Scient/Scient/Scient/Scient/Scient/Scient/Scient/Scient/Scient/Scient/Scient/Scient/Scient/Scient/Scient/Scient/Scient/Scient/Scient/Scient/Scient/Scient/Scient/Scient/Scient/Scient | | | loc_THEORDE IF ang_C + 0 Then GoTo loc_THEORDE |
| Harther Coordiant -: Carlo Service Capability COLUL AND FINE APEL Frank 11 240, 2480-0000 1104, 2480-0000 * Schuldter Capability Columnated HC_PRANTS * Name 11 240, 2480-0000 1041, 2480-0000 * Schuldter Capability Columnated HC_PRANTS * Name 11 240, 2480-0000 1041, 2480-0000 * Schuldter Capability Columnated HC_PRANTS * Name 11 240, 2480-0000 1041, 2480-0000 * Schuldter Capability Columnated HC_PRANTS * Name 11 240, 2480-0000 1041, 2480-0000 * Schuldter Capability Columnated Accuration HC 11 240, 2480-0000 1041, 2480-0000 * The scheme New Capability Columnate Capability Columnates Capab | | 15. | 100_110500001 var_0000 + 5ar02(Pa) |
| Namber Condexis Set Statistics 101 101 101 101 101 101 101 101 101 101 101 101 101 101 101 101 101 101 101 101 101 101 101 101 101 101 101 101 101 101 101 101 101 101 101 101 101 101 101 101 101 101 101 101 101 101 101 101 101 101 101 101 101 101 101 101 101 101 101 101 101 101 101 101 101 101 101 101 101 101 101 101 101 101 101 101 101 101 101 101 101 101 101 101 101 101 101 101 101 101 101 101 101 101 101 101 101 101 101 101 101 101 101 101 101 101 101 101 101 101 101 101 101 101 101 101 | | | log 11054500; Gefe log 11054560 |
| HashAdminister HashAdminister 100 120 120 120 120 120 120 120 120 120 120 120 120 120 120 120 120 120 120 120 120 120 120 120 120 120 120 120 120 120 120 120 120 120 120 120 120 120 120 120 120 120 120 120 120 120 120 120 120 120 120 120 120 120 120 120 120 120 120 120 120 120 120 120 120 120 120 120 120 120 120 120 120 120 120 120 120 120 120 120 120 120 120 120 120 120 120 120 120 120 120 120 120 120 120 120 120 120 120 120 120 120 120 120 120 120 120 120 120 120 120 120 120 120 120 120 1 | | | |
| 'sagerf. III Loc_1185AM61 ' Beforenced from 1181A08 Paperfactories is before local control of the second matter is. III Loc_1185AM61 ' var_8000 + Gard control (var_8008) 'The screen fue a pathing of the screen substance. III Loc_1185AM61 ' var_8000 + Gard control (var_8008) 'The screen fue a pathing of the screen substance. III Loc_1185AM61 ' var_8000 + Gard control (var_8008) 'The screen fue a pathing of the screen substance. III Loc_1185AM61 ' var_8001 + Gard control (var_8008, org_110) 'The screen fue a pathing of the screen substance. III Loc_1185AM61 ' var_8001 + Gard control (var_8008, org_110) 'Control a control (Paperfactories and the screen substance. IIII Loc_1185AM61 ' var_8001 + Gard control (var_8008, org_110) 'Control a control (Paperfactories and the screen substance. IIIIIIIIIIIIIIIIIIIIIIIIIIIIIIIIIIII | | | los 11854M2: ver 8888 + SettitudodC(Ne) |
| Heinhelizeton - SetteviceSepth005:s.925PHLITE: 'Sec.of' N Lot_12004ML: var_8000 - Sectuation: 'paters. N Lot_12004ML: var_8000 - Sectuation: 'The screen funces and the scopy and value R. N Lot_12004ML: var_8000 - Sectuation: 'The screen funces and the scopy and value R. N Lot_12004ML: var_8000 - Sectuation: 'The screen funces and the scopy and value R. N Lot_12004ML: var_8000 - Sectuation: 'Drash a scopy of the rooten painties. N Lot_12004ML: var_8000 - Sectuation: 'Drash a scopy of the rooten painties. N Lot_12004ML: var_8000 - Sectuation: 'Drash a scopy of the rooten painties. N Lot_12004ML: var_8000 - Sectuation: 'Drash a scopy of the rooten painties. N Lot_12004ML: var_8000 - Sectuation: 'Drash a scopy of the rooten painties. N Lot_12004ML: var_8000 - Sectuation: 'Drash a scopy of the rooten painties. N Lot_12004ML: var_8000 - Sectuation: 'Drash as scopy of the rooten painties. N Lot_12004ML: var_8000 - Sectuation: 'Drash as scopy of the rooten painties. N Lot_12004ML: var_8000 - Sectuation: 'Drash as scopy of the rooten painties. N Lot_12004ML: var_8000 - Sectuation: 'Drash as scopy of the rooten painties. N Lot_12004ML: var_8000 - Sectuation: 'Drash as scopy of the rooten painties. <td< th=""><th></th><th></th><th></th></td<> | | | |
| ''The screen has a pathing and reading and reading a. 11 100, 13004000; var_0000 + CreatedComputIbonD(var_0000); ''The screen has a pathing and reading a Dig('Then' 12 100, 1300400; var_0000 + CreatedComputIbonD(var_0000); ''The screen has a pathing and reading a Dig('Then' 12 100, 1300400; var_0000 + CreatedComputIbonD(var_0000); ''The screen has a pathing and reading a Dig('Then' 12 100, 1300400; var_0000 + CreatedComputIbonD(var_0000); ''Create a complex filter accelers pathing 12 100, 1300400; var_0000 + CreatedComputIbonD(var_0000); ''Depth pathematicities a (MA) 12 100, 1300400; var_0000 + CreatedComputIbonD(var_0000); ''Depth pathematicities a (MA) 12 100, 1300400; var_0000 + CreatedComputIbonD(var_0000); ''Depth pathematicities a (MA) 12 100, 1300400; var_0000; var_0000; ''Depth pathematicities a (MA) 12 100, 1300400; var_0000; ''Depth pathematicities | | | |
| **The screen fue a pathformatic a copy and reader 8. 12 122_13524488 var_0424 02 02 02 02 02 02 02 02 02 02 02 02 02 02 02 02 02 02 02 02 02 02 02 02 02 02 02 02 02 02 02 02 02 02 02 02 02 02 02 02 02 02 02 02 02 02 02 02 02 02 02 02 02 02 02 02 02 02 02 02 02 02 02 02 02 02 02 02 02 02 02 02 02 02 02 02 02 02 02 02 02 02 02 02 02 02 02 02 02 02 02 02 02 02 02 02 02 02 02 02 02 02 02 02 02 02 02 02 02 02 02 02 02 02 02 02 02 02 02 | | | |
| 1 1 1 1 1 1 1 1 1 1 1 1 1 1 1 1 1 1 1 1 1 1 1 1 1 1 1 1 1 1 1 1 1 1 1 1 1 1 1 1 1 1 1 1 1 1 1 1 1 1 1 1 1 1 1 1 1 1 1 1 1 1 1 1 1 1 1 1 1 1 1 1 1 1 1 1 1 1 1 1 1 1 1 1 1 1 1 1 1 1 1 1 1 1 1 1 1 1 1 1 1 1 1 1 1 1 1 1 1 1 1 1 1 1 1 1 1 1 1 1 1 1 1 1 1 1 1 1 1 1 1 1 1 1 1 1 <th></th> <td></td> <td></td> | | | |
| Create a copy of the sector paths. eng_N() Long/He pathward stern = 1000 56 Long JARGANCR: var_AAAG = var_BRUB Long/He pathward stern = 1000 56 Long JARGANCR: var_BABC = GertLandlevar Long/He pathward stern = 1000 56 Long JARGANCR: var_BABC = GertLandlevar Long/He pathward stern = 1000 56 Long JARGANCR: var_BABC = GertLandlevar Long/He pathward stern = 1000 56 Long JARGANCR: var_BABC = GertLandlevar Long/He pathward stern = 1000 57 Long JARGANCR: var_BABC = GertLandlevar Long/He pathward stern = 1000 57 Long JARGANCR: var_BABC = GertLandlevar Long/He pathward stern = St | * If the screen kus a patrillemate a copy and realize it. | | |
| Long Physical Stress + 16:000 NI Long 118:040:11, var_040:11, var_040:11 Long Physical Stress + 16:00 NI Long 118:040:11, var_040:11 V = Datity stress Haat Tokinson (HOCMer, 0, PML_ NI Long 118:040:11, var_040:11 V = Datity stress Haat Tokinson (HOCMer, 0, PML_ NI Long 118:040:11, var_040:11 V = Datity stress Haat Tokinson (HOCMer, 0, PML_ NI Long 118:040:11, var_040:11 V = Datity stress Haat Tokinson (HOCMer, 0, PML_ NI Long 118:040:11, var_040:11 V = Datity stress Haat Tokinson (HOCMer, 0, PML_ NI Long 118:040:11, var_040:11 V = Datity stress Haat Tokinson (HOCMer, 0, PML_ NI Long 118:040:11, var_040:11 V = Datity stress Haat Tokinson (HOCMer, 0, PML_ NI Long 118:040:11, var_040:11 V = Datity stress Haat Tokinson (HOCMer, NI) NI Long 118:040:11, var_040:11 V = Datity stress Haat Not (HOCMer, NI) NI Long 118:040:11, var_040:11 V = Datity stress Haat Not (HOCMer, NI) NI Long 118:040:11, var_040:11 V = Datity stress Haat Not (HOCMer, NI) NI Long 118:040:11, var_040:11 | | 2.1 | |
| ind/properture/definitional DCDers, 0.256 71 inc_1180.4401var_8402 641 int/Dynter/definitional DCDers, 0.256 71 inc_1180.4401var_8402 56 int/Dynter/definitional DCDers, 0.256 71 inc_1180.4401var_8403 56 int/Dynter/definitional DCDErs, 0.256 71 inc_1180.4404 var_8403 i | | | erg_E3 |
| n : Dettycher/Hachteletiend-Dicter, A. HA Ni Log Philiphics/Hachteletiend-Dicter, A. HA Log Philiphics/Hachteletiend-Dicter, A. HA Ni Log THRSAKOB, var., MAD - Sector Statistics(var., MSD, var., 664) Dettycher/Hachteletiend-Dicter, A. HA Ni Log THRSAKOB, var., MAD - var., 8600 Texture/Hachteletiend-Dicter, MSD, and readure K. Ni Log THRSAKOB, var., MAD - Sector, and there Texture/Hachteletiend-Dicter, MSD, and readure K. Ni Log THRSAKOB, var., MAD - Sector, and there Texture/Hachteletiend-Dicter, MSD, Mill Ni Log THRSAKOB, var., MAD - Sector, and there Texture/Hachteletiend-Dicter, MSD, Mill Ni Log THRSAKOB, var., MAD - Sector, and there Texture/Hachteletiend-Dicter, MSD, Mill Ni Log THRSAKOB, var., MAD - Sector, and there Texture/Hachteletiend-Dicter, MSD, Mill Ni Log THRSAKOB, var., MAD - Sector, and MAD - S | | 14 | loc_IINCANCH vor_AAA + vor_BHCH |
| No Los (180:400) Los (180:400) Los (180:400) No Los (180:400) No <thlos (180:400)<="" th=""> No <thlos (<="" td=""><th></th><td>25</td><td>loc 11004ACE: you MALE = GetLantError</td></thlos></thlos> | | 25 | loc 11004ACE: you MALE = GetLantError |
| MrVer - Constant and Log Fall 37 Los (186:0400), var. 444 + var. 8608 Tastack New mere patrix into the memory BC and realizer 6. 91 Los (186:0400), var. 4804 + Ger(Los)(Envar. MrVer - Recent And Hold (VCMMemory MrVer) 91 Los (186:0400), var. 4804 + Ger(Los)(Envar. MrVer - Recent And Hold (VCMMemory MrVer) 91 Los (186:0400), var. 4804 + Ger(Los)(Envar. MrVer - Recent And Hold (VCMMemory MrVer) 100 Los (186:0400), var. 4809 + Ger(Los)(Envar. MrVer - Recent And Hold (VCMMemory MrVer) 100 Los (186:0400), var. 4809 + Ger(Los)(Envar. | | 14. | loc 11054000 yer 0000 - Selectivientings 0000, yer 0001 |
| "Dated the new path's into the memory DC and realize I. 10 Loc_1180:4403. vor_BHOH - GetLautEnvor Inhafter - Soles/Buildig/COMemory Mid. (I) 10 Loc_1180:4403. vor_BHOH - GetLautEnvor Inhafter - Soles/Buildig/COMemory 100 Loc_1180:4403. vor_BHOH - GetLautEnvor Inhafter - Soles/Buildig/COMemory 100 Loc_1180:4403. vor_BHOH - GetDavLocLaps(var_BHOH, 36) Inhafter - Soles/Buildig/COMemory 100 Loc_1180:4403. vor_BHOH - GetDavLocLaps(var_BHOH, 36) | | 100 | |
| Schulture - Schultu | | | |
| r: mainsfruithabilithererd 100 lot 110144: var 8008 - Gerlbertorlaps(var 8008, 38) | | | |
| and a line of the line of the second state of | | | |
| THE DECEMBER OF THE PARTY OF TH | | | |
| | | 1961 | THE THE REPORT OF AND A ADD. |

Figure 5.2 DarkMe screenshot function (right) and public implementation (left)

Other features of DarkMe include persistence, self-updating, and keylogging in some versions.

Version 5.1.2

Through mining samples in the wild, Fuying Lab found that the DarkMe Trojan has a development history of more than half a year and has produced multiple versions. The version iteration timeline of the Trojan is as follows:

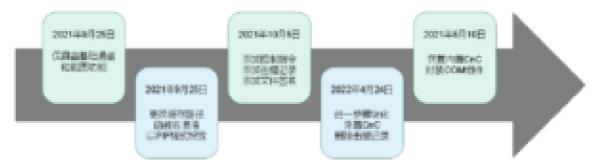


Figure 5.3 Iterative process of DarkMe version

It can be seen that during its life cycle, the positioning of the DarkMe Trojan has changed, from a directly dropped loader-type Trojan to a spy Trojan, and then to a stub payload integrated into the complex attack process. The V4 and V5 versions of the DarkMe Trojan with complete code functions can be used both as a basic stealing tool and as a loader for other tools, so they are widely used by Evilnum attackers in recent attacks.

5.2 PikoloRAT

Through in-depth mining of the relevant information of this event, Fuying Lab discovered another new type of remote control Trojan, PikoloRAT. The Trojan comes with typical remote control functions and can use built-in components for more complex control operations.

Since the discovered built-in CnC address of the PikoloRAT Trojan coincides with the address used in this Evilnum operation, and its functions can complement the above-mentioned DarkMe Trojan, Fuying Lab judged that PikoloRAT was used by the Evilnum attackers in the later stage of the invasion Extension components.

In discovered cases, PikoloRAT was delivered via a downloader Trojan or packaged as a compressed file.

5.2.1 Function

PikoloRAT is a typical RAT trojan program written in C#.

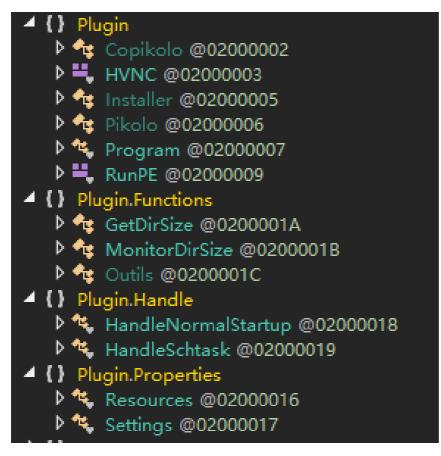


Figure 5.4 PikoloRAT main frame

After the Trojan runs, it first collects and uploads the host information. The collected content includes Trojan mark, user name, computer name, geographic location, operating system version, Trojan running time, Trojan version, and anti-virus software information. The Trojan uses the separator "|" to separate the information, adds a fixed string "654321" at the front, and sends it to CnC.

| 66666666 | 67 66 | 66 | 66 | 88 | 66 | 66 | 99 | | | | | | | | | § |
|----------|-------|------|----|----|----|----|----|----|----|----|----|----|----|-----|----|-------------------|
| 86666668 | 88 81 | . 66 | 88 | 88 | ff | ff | ff | ŦŦ | 81 | 66 | 88 | 88 | 88 | 88 | 88 | |
| 00000018 | 00 00 | 01 | 00 | 88 | 66 | 4f | 36 | 35 | 34 | 33 | 32 | 31 | 7c | 43 | 25 | 06 54321 C+ |
| 00000028 | 25 70 | | | | | | | | | | | | | | | + |
| 00000038 | | | | | | | | | | | 7c | 55 | 53 | 7c | 57 | US N |
| 00000048 | 69 66 | - 64 | 6f | 77 | 73 | 20 | 37 | 28 | 55 | 6c | 74 | 69 | 6d | 61, | 74 | indows 7 Ultimat |
| 00000058 | 65 70 | 30 | 35 | 24 | 32 | 34 | 26 | 32 | 30 | 32 | 32 | 7c | 33 | 2e | 30 | e 05/24/ 2022 3.0 |
| 89999999 | 7c 54 | 72 | 75 | 65 | 7c | 86 | | | | | | | | | | True . |

Figure 5.5 PikoloRAT online traffic

It can be seen that the content and format of this information are similar to the above-mentioned DarkMe Trojan.

Subsequently, PikoloRAT enters a controlled state, and controls the behavior of the host by obtaining CnC-side commands. The supported remote control operation commands are as follows:

| script | operate |
|--------|---------------------------|
| 1 | Exit the instruction loop |

- 2 Left click pressed
- 3 right click press
- 4 Left click to lift
- 5 Right click to lift
- 6 left double click
- 7 Press the corresponding keyboard
- / key

. .

- 8 Move the mouse to the specified
- o location
- 9 Get clipboard content

| 17 18 | Set screenshot interval Set screenshot quality |
|----------------|---------------------------------------------------------------------------|
| 19 | Set screenshot zoom size |
| twenty four | end its own process |
| 55 | Set temporary file path |
| 4875 | execute cmd command |
| 4876 | Execute the powershell command |
| 8888 | Load and run PEGASUS HVNC |
| 8889 | Uninstall the Trojan body |
| 8890 | Persistence, including adding self- starting items and scheduled tasks |
| 8891 | delete persistent content |
| | |

Table 5.2 PikoloRAT command comparison table

It can be seen that in addition to the basic remote control functions, PikoloRAT can also perform more sophisticated remote control by releasing the built-in PEGASUS HVNC module, a recently leaked hVNC tool.

6. Technical and tactical analysis

6.1 Override side loading

In this attack process A, the Evilnum attacker delivered a malicious python39.dll file and loaded the malicious file through the legitimate file python.exe.

Unlike common sideloading build logic, this malicious python39.dll is actually obtained by directly overwriting the original python39.dll file. The Evilnum attacker directly writes a piece of shellcode to the location of the function PyImport_AddModuleObject of the original python39.dll, so that python39.dll automatically starts the shellcode when it is loaded.

The benefits of this design are:

Easy to operate, no need to compile a separate dll program and implement its export method;

Wide applicability, in theory, similar overwriting operations can be performed on any legal dll file to build a sideloading shellcode attack chain;

The concealment is strong, the dll file is very similar to the original dll file after overwriting, and it is not easy to be located.

| Linking Contraction : FUSETION | CHUNK AT US | ext:1023E997 SIZE @#@#EFB BYTES |
|--------------------------------|--------------|---------------------------------|
| .test: 10000000 | | |
| _text: 10230430 | push | ebp |
| .test:10230431 | 1005 | ebp, esp |
| .test:110230403 | sub | esp. 9780 |
| .test:10230639 | 80 57 | [eap+sar_1FC], 183h |
| .test:18230643 | 0012 | [esp+uar_1], 002h |
| .text:10230647 | 88 52 | ear, sta |
| .text:10230646 | MON | [ebp+war_26A], ax |
| .test:10230446 | | ; CODE XNEF: sub_10252510+92.p |
| .text:102306ND | | ; sub_10255010+0 p |
| .test:10230453 | 199.52 | [ebp+uar_720], 7m ; 'p' |
| .test:10230450 | mese | [esp+war_716], 1000E133h |
| .test:10230667 | nev | [ebp+war_710], ACh ; '1' |
| .text:18230471 | 100 V | [obp-war_71A], Allh ; "B" |
| .text::102304/28 | nev | (ebp+war_710), 2Ch (',' |
| .text:10230685 | nev | [ebp+war_700], 70h ; |
| .test:1023048F | 899 | [ebp+sar_04], 12% |
| .test:10230499 | nev | [rep+gar_508], 15h |
| .text:18230663 | nev | [ebp+var_SD4], 858778h |

Figure 6.1 The overwritten PyImport_AddModuleObject function in python39.dll

6.2 Shellcode Framework

In this attack flow A, the Evilnum attacker used various shellcodes at different stages. These shellcodes have similar code implementation logic, and it can be seen that they come from the same shellcode programming framework, and the overall composition and code complexity have improved compared to previous Evilnum activities.

6.2.1 ntdll mapping

In the shellcode that appeared in this operation, the attacker still insisted on using two modules, kernel32 and ntdll, to build the main process. In order to avoid the api detection idea for such behavior, the attacker uses the following method to map the ntdll file and use the api of the mapped file:

| wintigstembinectorym = (mold (sdecl =)(intik =, int))getproceddr_0400(vbasekerneid), infi640000); wintigstembinectoryminepigsdir, winti: |
|---------------------------------------------------------------------------------------------------------------------------------------------|
| |
| #545 * 1 = 1 * 1 |
| w545(2) = '4': |
| |
| 2145 5 1 |
| #245 (A) = 'A'; |
| |
| |
| street Defectint represents. (int)+5450; |
| emappedbase - genfiltemapping_1408((ini)>pagedir, eksekered10); |
| <pre>#ClabaldDlas = (int (dect_+)(int, int))getprocable_D408(shaseternelD2, int?ED501);</pre> |
| offilisatefictualHemory - (int (odeci +)(int , int +,, int +, int , int))getprocedur(1028) |
| vbarentili. |
| 84092863145; |
| supperHAllocateRictualRenary + calculationg.MIN((int)+HILlocateRictualRenary, shares)(1), supperhase); |

Figure 6.2 ntdll module mapping logic in Shellcode

In this implementation, the attacker reloads the ntdll module through file mapping, and records the corresponding api base address in the mapping module by calculating the offset after obtaining the api base address in the original ntdll. In the subsequent key process, the shellcode uses the mapping api to implement the corresponding behavior, so as to avoid the api call behavior and key parameters from being monitored and recorded.

6.2.2 X64call

In this attack process A, the attacker used X64call to call key APIs in the operation of injecting cmd.exe.

The shellcode of the injection part first detects the process environment and the host cpu model. If the requirements are met, the 64-bit implementation is called when key injection apis such as NtAllocateVirtualMemory and NtWriteVirtualMemory are used:

| seg000;00000545 | jz | short lot_125HF ; if isTokenw |
|------------------------------------------------------------------------------------------------------------------------------------------------------|------------------------------|-----------------------------------------------------------------------|
| seg000:00000567 | push | 5 |
| \$44,080,09800569 | pep | edi |
| seg080:0980056A | push | edi |
| seg080:00800540 | lea | eax, [ebp+suhandle] |
| seg000:00000581 | persile | 848 |
| 549080:00800582 | perch | [ebp+star_28] |
| \$44,080,08803585 | cal1. | near ptr X&Acal1_11600 |
| seg080:0080058A | add | esp, U.n |
| seg080:00800580 | jep | short 1ot_12502 |
| seg000;0000058F | | _ |
| | | |
| | | |
| seg000:0000358F seg000:0000358F | | ; CODE XREF: sub_12009-890 † j |
| seg080:0080038F | lea | ; CODE IREF: sub_12009-09C † j rax, [rbp-war_140] ; else |
| seg000:0000356F seg000:0000356F | lea push | |
| 5+9080:0080358F 5+9080:0080358F 5+9080:0080358F | | eax, [ebprear_160] ; else |
| seg080:0080358F seg080:0080358F seg080:0080358F seg080:0080350F | push | eax, [stproar_160] ; else |
| seg080:0080058F seg080:0080058F seg080:0080058F seg080:0080050F seg080:00800505 seg080:00800505 | push push | eax, [etap-war_160] ; else eax ecx |
| seg080:0080058F seg080:0080058F seg080:0080058F seg080:00800505 seg080:00800505 seg080:00800505 seg080:008005057 | push push push | eax. [ebp+war_160] ; else eax ecx edi |
| seg000:0000050F seg000:0000050F seg000:0000050F seg000:00000505 seg000:00000505 seg000:00000507 seg000:00000507 | push push push push | eax, [etap+war_160]; else eax ecx esti etti |
| seg080:0080358F seg080:0080358F seg080:0080358F seg080:0080358F seg080:00803555 seg080:00803555 seg080:00803557 seg080:00803557 | push push push push | eax, [ebp+war_160]; else eax ecx edi ebx [ebp+whandle] |

Figure 6.3 X64call calling logic in Shellcode injection code

| seg000:00001EAE | push | ebx |
|-----------------|------|---------------------|
| seg000:00001EAF | push | esi |
| seg000:00001EB0 | push | edi |
| seg808:80881E81 | nov | [ebp+var_4], esp |
| seg000:00001EB4 | and | esp, OFFFFFF6h |
| seg000:00001E87 | push | 33h ; '3' |
| seg000:00001EB9 | call | \$+5 |
| seg000:00001EBE | add | [esp+58h+var_58], 5 |
| seg000:00001EC2 | retf | |

Figure 6.4 X64call calling code

This technique can also have the effect of avoiding api detection.

6.3 Image Steganography

In this operation, the Evilnum attackers used two forms of steganographic images.

In process B, the image named IMG.jpg uses redundant steganography, stores the malicious code at the end of the file, and uses a fixed string (\$HEH\$E) as the separation flag:

| \$3:4250h: | 85 | $\mathbf{k}5$ | 3.5 | $\mathbf{A5}$ | $\mathbf{A5}$ | 3,5 | $\mathbf{A5}$ | $\mathbf{A5}$ | $\mathbf{A5}$ | 3.5 | $\mathbf{A5}$ | $\mathbf{A5}$ | 345 | $\lambda 5$ | $\mathbf{A5}$ | $\mathbf{A5}$ | THEFT | TYY I |
|------------|-----|---------------|---------------|---------------|---------------|---------------|------------------|---------------|---------------------------|-------------|---------------|---------------|------------------|--------------------------------|---------------|---------------|-----------------------------------------|----------------|
| 53:4260h: | A.5 | \mathbf{AS} | AS | AS | \mathbf{AS} | \mathbf{AS} | A.5 | \mathbf{AS} | $\mathbf{A5}$ | $^{\rm AS}$ | A.5 | \mathbf{AS} | \mathbf{AS} | A.5 | \mathbf{AS} | $\mathbf{A5}$ | 100000000000000000000000000000000000000 | a waa |
| 53:4270h: | AS. | 345 | A.5 | $\mathbf{A5}$ | \mathbf{AS} | $\mathbf{A5}$ | A.5 | \mathbf{AS} | $\mathbf{A5}$ | $\lambda 5$ | A.5 | $\mathbf{A5}$ | 345 | A/5 | \mathbf{AS} | \mathbf{AS} | 100000000000000000000000000000000000000 | erry. |
| 53:4280h: | AS- | 345 | λS | $\mathbf{A5}$ | \mathbf{AS} | 3.5 | $\mathbf{A}.5$ | $\mathbf{A5}$ | $\mathbf{x}_{\mathbf{x}}$ | λS | $\mathbf{A5}$ | \mathbf{RS} | 345 | λ 5 | $\mathbf{A5}$ | 3 | 100000000000000000000000000000000000000 | ener i |
| 53:4290h: | 8.5 | 345 | \mathbf{AS} | $\mathbf{A5}$ | $\mathbf{k}5$ | 3.5 | \mathbf{A}_{i} | $\mathbf{A5}$ | 345 | 3.5 | $\mathbf{A5}$ | $\mathbf{A5}$ | 3.5 | $\mathbf{A}_{1}\mathbf{S}_{2}$ | $\mathbf{A5}$ | 345 | TTTTTTTTTTTT | erere i |
| 53:423.0h: | A.5 | 345 | 3.5 | \mathbf{AS} | $\mathbf{A5}$ | 3.5 | A.5 | $\mathbf{A5}$ | 3 45 | 3.5 | \mathbf{AS} | \mathbf{AS} | 3.5 | A.5 | \mathbf{AS} | $\mathbf{A5}$ | TTTTTTTTTTT | erere i |
| 53:4280h: | AS- | \mathbf{AS} | A.5 | \mathbf{AS} | \mathbf{AS} | \mathbf{AS} | A.5 | $\mathbf{A5}$ | $\mathbf{A5}$ | AS. | A.5 | \mathbf{AS} | \mathbf{AS} | A/5 | \mathbf{AS} | $\mathbf{A5}$ | TRANSPORT | 111 |
| 53:42C0h: | AS- | $\mathbf{A5}$ | AT | FF | 0.9 | 00 | 00 | 00 | 28 | 24 | 48 | 45 | 48 | 24 | 45 | 29 | 11 1. (48EB | (3Q |
| 53:42D0b: | 4D) | 53. | 90 | 00 | 03 | 00 | 00 | 00 | 04 | 00 | 00 | 00 | ${\bf F}{\bf F}$ | FF | 00 | 00 | HZ? | 2 • • • |
| 53:42E0h: | 80 | 00 | 00 | 00 | 00 | 00 | 00 | 00 | 40 | 00 | 00 | 00 | 00 | 00 | 00 | 00 | | |
| \$3:42F0h: | 00 | 00 | 00 | 00 | 00 | 00 | 00 | 00 | 00 | 00 | 00 | 00 | 00 | 00 | 00 | 00 | | |
| 53:4300h: | 00 | 00 | 00 | 00 | 00 | 00 | 00 | 00 | 00 | 00 | 00 | 00 | $\mathbf{D}0$ | 00 | 00 | 00 | B | |
| 53:4310h: | 08 | 1F | BA. | 08 | 00 | 84 | 09 | CD | 21. | 88 | 01 | 40 | CD | 21 | 54 | 68 | * | Th |
| 53:4320h: | 69 | 73 | 20 | 70 | 7.2 | 6F | 67 | 72 | 61 | 60 | 20 | 63 | 61 | 62 | 68 | 68 | is program can | nno |
| 53:4330h: | 74 | 20 | 62 | 65 | 20 | 72 | 75 | 62 | 20 | 69 | 62. | 20 | 44 | 47 | 53 | 20 | t be run in D | 05 |
| 53:4340h: | CD) | \mathbf{GF} | 64 | 65 | 28 | 0D | 00 | 03. | 24 | 00 | 00 | 00 | 00 | 00 | 00 | 00 | mode0 | |
| 53:4350h: | D1. | 18. | DB | 48. | 95 | 78 | 85 | 19 | 95 | 78 | 85 | 19 | 95 | 78 | 85 | 19 | 8.0J•(µ.•(µ.• | ¢μ., |
| 53:4360h: | 16 | 67 | 88 | 19 | 94 | 78 | 85 | 19 | DA. | 89 | BC | 19 | 93. | 78 | 85 | 19 | .gs."(µ.0)%.8 | ¢μ., |
| 53:4370h: | 2.3 | SD | 88 | 19 | 94 | 78 | 845 | 19 | 63. | 58 | 81 | 19 | 94 | 78 | 85 | 19 | 4]"(u.j[±." | 6 pt - |
| 53:4380h: | 52 | 69 | 63 | 60 | 95 | 78 | 85 | 19 | 00 | 00 | 00 | 00 | 00 | 00 | 00 | 00 | Rich*{µ | |

Figure 6.5 Steganographic information in IMG.jpg

In process A, the image carrying the payload uses RGB value steganography, and the malicious code is stored in the R bit of the RGB value:

| | THE A PART OF A |
|--------------------------------------------------------------------------------------------------------------------------------------------------------------------------------------------------------------------------------------------------------------------------------------------------------------------------------------------------------------------------------------------------------------------------------------------------------------------------------------------------------------------------------------------------------------------------------------------------------------------------------------------------------------------------------------------------------------------------------------------------------------------------------------------------------------------------------------------------------------------------------------------------------------------------------------------------------------------------------------------------------------------------------------------------------------------------------------------------------------------------------------------------------------------------------------------------------------------------------------------------------------------------------------------------------------------------------------------------------------------------------------------------------------------------------------------------------------------------------------------------------------------------------------------------------------------------------------------------------------------------------------------------------------------------------------------------------------------------------------------------------------------------------------------------------------------------------------------------------------------------------------------------------------------------------------------------------------------------------------------------------------------------------------------------------------------------------------------------------------------------------|-------------------------------------------------------------------------------------------------------------------------------------------------------------------------------------------------------------------------------------------------------------------------------------------------------------------------------------------------------------------------------------------------------------------------------------------------------------------------------------------------------------------------------------------------------------------------------------------------------------------------------------------------------------------------------------------------------------------------------------------------------------------------------------------------------------------------------------------------------------------------------------------------------------------------------------------------------------------------------------------------------------------------------------------------------------------------------------------------------------------------------------------------------------------------------------------------------------------------------------------------------------------------------------------------------------------------------------------------------------------------------------------------------------------------------------------------------------------------------------------------------------------------------------------------------------------------------------------------------------------------------------------------------------------------------------------------------------------------------------------------------------------------------------------------------------------------------------------------------------------------------------------------------------------------------------------------------------------------------------------------------------------------------------------------------------------------------------------------------------------------------|
| | NAMES OF THE OF |
| The base of the tot and the tot in the tot at the tot of the at the tot interaction of the base | NUMBER AT 48 AT 10 AT 11 AND 11 AND 11 AT 11 AT 11 |
| | NAMES OF THE OF THE OF THE SALES OF THE OF THE SALES OF THE ADDRESS OF THE OWNER OWN |
| 网络哈哈卡特 计算机 化合理 网络拉尔 网络花花 网络小小树 化合同 | screen, as re on se re as re as to as |
| | periodic at the fir an |
| 网络拉斯 法 机制 化油 计算机和 机械 化油 机制 机油 机合金加强合金 | STATULE AT THE REAL AND THE DAY DAY AND |
| the second second is the second of the second | SECOND IN THE SECOND PROPERTY OF AN AN AN AN AN AN AN AN ANY ANY ANY ANY |
| THE REPORT OF A 17 COLDA BA 12 DE 10 DE 14 DE 15 DE 14 DE 15 DE | NAMES OF TAXABLE AN ANALY AND AN |
| the second | STREAM THE PER PER PER PER PER PER PER PER PER PE |
| the service of the second | NAMES OF TA |
| this same to at the first and the same and the result in the set of the set o | DERIGNAL REACT THE REACH THE TRANSPORT OF REACT AND TRANSPORTED AND ADDRESS. OF TRANSPORTED AND ADDRESS AND ADDRESS ADDRES |

Figure 6.6 RGB values in the steganographic image sKr93I.png (right) and the extracted compressed data content (left)

Such a construction makes the steganographic image show blue-green splotches in white areas and red splotches in black areas:



Figure 6.7 Appearance of steganographic image sKr93I.png




Figure 6.8 Appearance of steganographic image Fruit.png

6.4 Socket window

In this DarkCasino operation, the DarkMe Trojan used by Evilnum used SOCKET_WINDOW communication.

This is an ancient VisualBasic socket programming technique that hooks winsock messages through a SOCKET_WINDOW window and handles event messages passed by WSAAsyncSelect in the window callback function.

The original framework can be referred to: https://github.com/dzzie/RE_Plugins/blob/master/IdaVbScript/vb%20src/MSocketSupport.bas

6.5 COM component execution

In this DarkCasino operation, some DarkMe Trojans were delivered in the form of COM components. The Evilnum attacker writes registry manipulation logic in the preloaded Trojan payload, allowing it to generate and execute a Register.reg file with the following content:

```
Windows Registry Editor Version 5.00
[HKEY_CURRENT_USER\Software\Classes\CLSID\(A76288C7-S244-483E-A0ED-D549E9CEA39E)]
#-"ShellRunDilWb.CShellRunDil"
INCY_CURRENT_USER/Seftware/Classes/CLSID/(A76200C7-S244-483E-ADE0-D549E9CEA39E)/Implemented_Categories]
HKEY CURRENT USER/Software/Classes/CLSID/(A76280C7-5244-483E-ADED-D548E9/CEA39E)/Implemented Catagories/
(40FC6E05-2438-11CF-A308-000036F12582)]
HKEY_CURRENT_USER\Software\Classes\CLSID\(A76288C7-5244-483E-A0E0-0549E9CEA39E)\InprocServer32
                       \\AppOsts\\Local\\Updats\\ShellRunOllVb.dll'
Arrest Million 13
 Thread EngNode1"="Apartment
[HKEY_CURRENT_USER/Softsare/Classes/CLSID/(A76288C7-5244-483E-A0E0-D549E9CEA39E)/ProgD0]
 -"ShellRunDilWb.CShellRunDil
(HKEY_CURRENT_USER\Software\Classes\CLSID\(A76280C7-5244-483E-ADED-D549E9CEA39E)\/rogrammable)
[HKEY_CURRENT_USER/Software/CLasses/CLSED/(A76208C7-5244-480E-A000-054909CEA39E)\TypeL15]
-* (8F1576C8-8888-4F85-8746-268080548794)*
[HKEY_CURRENT_USER/.Software/CLasses/CLSID/(A76288C7-5244-483E-ADE0-D549E9CEA39E)/WERSDN]
0-1.01
```

Figure 6.9 Register.reg file content

Then the preloaded trojan load starts the DarkMe trojan through the cmd command in the form of rundll /sta [CLSID] 'Hello'.

This method avoids direct calls to the DarkMe Trojan, reducing exposure risks to a certain extent.

7. Summary

Operation DarkCasino is an ongoing APT attack on the cash flow of online transactions. Evilnum used a variety of ever-improving attack techniques and tools in this operation, showing its keen sense of confrontation.

Analysis shows that the scope of the DarkCasino operation is not limited to Europe. Under the operation of the Evilnum attackers, this attack eventually radiated to some Asian countries, which may cause unexpected harm.

In order to effectively prevent this APT operation, special attention should be paid to the LNK, PIF, SCR, COM type files transmitted through various channels, and the vigilance of files with keywords such as offer, visa, and casino should be raised to avoid Evilnum's network. Attacks cause direct economic losses.

8. IoCs

Attack Process A Decoy File

43eda4ff53eef4513716a5b773e6798653ee29544b44a9ae16aa7af160a996f2 offer deal visa

Attack Process B Decoy File

| 5fb252474237a4ca96cc0433451c7d7a847732305d95ceeaeb10693ecef2eeee | Scatters Casino offers Daily Promotions.pif |
|------------------------------------------------------------------|---------------------------------------------------|
| 8e4a4c5e04ff7ebacb5fe8ff6b27129c13e91a1acc829dbb3001110c84dc8633 | new casino crypto.com |
| d0899cb4b94e66cb8623e823887d87aa7561db0e9cf4028ae3f46a7b599692b9 | Promo CPL CPA Traffic.com |

Attack Process C Decoy File

 4ffa29dead7f6f7752f2f3b0a83f936f270826d2711a599233dc97e442dee85f
 333TER.exe

 9cf7f8a93c409dd61d019ca92d8bc43cc9949e244c9080feba5bfc7aac673ac3
 d33v3TER.exe

 259cebed2cd89da395df2a3588fadde82cd6542bc9ff456890f7ee2087dc43c9
 d333TER.exe

 0cdf27bb8c0c90fc1d60fb07bd30b7e97b16d15e3f58fb985350091ecad51ba6
 ed333TER.exe

 5ba84191a873d823ccf336adfa219cc191a004e22b56b99c6d0e1642144129b8
 wed333TER.exe

 15a076c7bb6a38425d96aa08b8a15e9a838c9697d57c835aaca92fd01607b07a
 PayRedeemUpdateIntegration190520

 3329f5e3a67d13bd602dca5bbe8e2d0b5d3b5cb7cb308965fb2599a66668c207
 offer crypto casino.scr

 8a49a7f6c95fade72ef86455794cdedfca9129aa0f5281e09929dfebfb3417c4
 DOCUMENTATION AGREEMENTS S

Downloader Trojan

864dccbeda7d88cad91336b5ae9efd50972508d1d8044226e798d039a0bc1da2 AONNRJP.exe

PikoloRAT Trojan

eb5e42c726c7b125564455d56a02b9d42672ca061575ff911672b9165e8e309d stub1.exe be544a1f9f642bb35a9bd0942ae16a7a6e58a323d298a408a00fa4c948e8ea17 Stub1.exe

DarkMe Trojan

a826570f878def28b027f6e6b2fcd8be1727e82666f8b65175d917144f5d0569 Project1.exe 7b478cd8b854c9046f45f32616e1b0cbdc9436fa078ceddb13ce9891b24b30a5 Project1.exe e72337c08d6b884b64fd9945c5a01557ccf40db93af866c00c48d36b6605f3a0 Project1.exe 414a11e8eabb64add97a866502edcd7e54108bd247f4ae12fe07feeae4e549f6 Project3.exe 7913cdf40cc17a28487a71ab0d7724b8bf3646a2a53e3905798ce23a657061b8 Project1.exe 3a6694567e9d722357b8e92153d9c878bbcab55a2f65cd0f9a2e6579fbeb935a Project3.exe a6a70c85b8c40932678c413fde202a55fcfc9d9cae23822708be5f28f9d5b6d2 Project3.exe c50ebe13972e6e378248d80d53478d8e01e754c5d87113d9b6f93bf3b84380b4 Project1.exe 1ac7715b1762788b5dc1f5f2fc35243a072fe77053df46101ce05413cca62666 Project3.exe 4ecc2925cfb073323314611a3892d476a58ff2f6b510b434996686e2f0ac3af7 Project3.exe 541b3011953a3ce1a3a4a22c8c4f58c6a01df786a7cc10858649f8f70ee0a2f3 Project3.exe f25cbc53d0cc14b715ee83e51946d5793e4e86e71e96f68e9b6c839b514e8cb8 Project3.exe 4244f274a12f4672f2dda1190559d96c5a9631c9ee573b853c89e30701819b63 Project24.pif 1f0d908c677fb3ec5b9422eb5f7d2a2b3ffa01659521afc07cc4dfaea27aa532 Nuovo.pif 028057e54a2e813787a14b7d33e6a2caa91485ed879ef1bbcb94df0e1cf91356 bvo.exe 0a9c183f0b5a225228da5e8589fac8b3affe2e51c790a08148ef72481de610c4 bvo.exe 3eb84676249cb26dd3d1962cfca2a9fde442d0feaa1b0351f6331313f3ac1138 bvo.exe 46fbfc263959084d03bd72c5b6ee643711f79f7d76b391d4a81f95b2d111b44e bvofinal.pif 5e04dd49b82320eca63b483e87453d2a68a9f4873f47d37e5080d537bc811d0e pppppesst.exe dc8190279dcea4f9a36208ba48b14e6c8313ef061252027ef8110b2d0bd84640 pppppesst.exe 4959cdba7edee68b5116cc1b8ef5016978d3dff2016f027a4f76b080b7c3849a faster.exe 24ace8fd73b2a5a13f3e5b459f0764dd4b5bda2cea2b0e13bbf88a88afe0cdac fastest.exe c66e6ee55e9799a8a32b7a2c836c26bb7ebea98d09c1535ad9ae59e9628835fb fastest.exe 32ce8d0dcbfcc2517480d0e08f8896ab4f6ea13ccb0eefe7205cd352c7b359c3 h5a.exe c192684d296ea587e93457d060cbef900143cf1a11301e6c2e34e264e3e55ef6 h5a.exe 1d01b143a56eba431387b9b973790d174deb48c2e3445d96b131a7d8e0a9d4ef vvt1.exe b8ba2c0478649dc099d0a869755a7e205173a9b0d15fad920317a89d07eaa930 vvt1.exe d95853e6e16d90c00fd72aaeaca9885b953dae14d7d6aa7fedcc6150fb788667 656.exe 7add6700c6e1aa1ac8782fdd26a11283d513302c672e3d62f787572d8ad97a21 ShellRunDllVb.dll 17fe047b9a3695d4fd8ad9d2f7f37486c0bc85db0f9770471442d31410ff26a1 ShellRunDllVb.dll 2665a09ec5b4ca913f9f3185df62495f13611831dba9073779a36df088db143b ShellRunDllVb.dll 7c06a03d712be8c0df410bea5d1c2004c6247bcde5a46ce51746f18de9621ac1 ShellRunDllVb.dll

URL

https[:]//puccino.altervista.org/wp-content/uploads/2022/05/6h.txt https[:]//storangefilecloud.vip/IMG.jpg https[:]//storangefilecloud.vip/PRGx.jpg https[:]//bukjut11.com/FRIGO.JPG https[:]//bukjut11.com:443/AEVC.JPG https[:]//imagizer.imageshack.com/img922/1527/sKr93I.png https[:]//imagizer.imageshack.com/img923/7651/jMwIGI.png https[:]//i.imgur.com/fkNiY9Z.png https[:]//i.imgur.com/fkNiY9Z.png

https[:]//laurentprotector.com/NnQFqsOEUtkezvIEcLpfa.bin

Darkme CnC

aka7newmalp23.com csmmmsp099q.com muasaashshaj.com cspapop110.com 938jss.com 8as1s2.com kalpoipolpmi.net pallomnareraebrazo.com 185.236.231.74

PikoloRAT CnC

51.195.57.232

Copyright Notice

The copyright holder of all contents of the "Technology Blog" on this site is NSFOCUS Technology Group Co., Ltd. ("NSFOCUS Technology"). As a platform for sharing technical information, NSFOCUS looks forward to interacting with the majority of users, and welcomes the full text to be forwarded with the source (NSFOCUS-Technical Blog) and website indicated.

For any form of use other than the above, it is necessary to apply for copyright authorization to NSFOCUS (010-68438880-5462) in advance. For unauthorized use, NSFOCUS reserves the right to pursue responsibility. At the same time, if a legal dispute arises due to the unauthorized use of blog content, the user shall bear all legal responsibilities and has nothing to do with NSFOCUS.