EchOh-No! a Vulnerability and PoC demonstration in a popular Minecraft Anticheat tool.

ioctl.fail/echo-ac-writeup

protocol

July 14, 2023

Minecraft 🖒 Featured

A vulnerability in a gaping security hole of a driver allows an attacker to attain nt authority\system privileges via a Privilege Escalation attack.



<u>protocol</u>

Jul 14, 2023 • 13 min read

Administrator: Command Prompt	
Privilege Escalation PoC demonstration. [>] ntoskrnl.exe base address: fffff80558200000 [>] PsInitialSystemProcess EPROCESS Address: ffffae070ccff040	
<pre>[>] System PID: 4 [>] System Token: ffffbe03b045295a [-] Spawning a new shell that will be elevated to nt authority\system!</pre>	
<pre>[>] Found our shell's EPROCESS address: ffffae072bd4c080 [>] Found our shell's current Process Token: ffffbe03ce7d88fa [\$] The newly opened shell should now be running as nt authority\system</pre>	!
Administrator: C:\Windows\system32\cmd.exe	
Microsoft Windows [Version 10.0.22621.1848] (c) Microsoft Corporation. All rights reserved.	
C:\Windows>whoami nt authority\system	
C:\Windows>	

A Proof of Concept abusing this exploit to attain Privilege Escalation on a Local machine.



Logo by my good friend and co-credited discoverer of this vulnerability, Zach.

A GitHub version and example PoCs source code can be found here: <u>https://github.com/kite03/echoac-poc</u> I recommend you read this first though :)

Credits

- Protocol (Whanos): <u>GitHub Link</u> Initial discovery, first contact with echo.ac, and exploit development.
- kite03: <u>GitHub Link</u> Exploit development, and writing.
- Lemon (Wishes to stay anonymous): Exploit development and assistance.

Background

echo.ac is a commercial "screensharing tool", marketed and developed mostly for the Minecraft PvP community, but also used by some other game communities - such as Rust. A "screensharing tool" is a program developed to "assist" server admins in identifying if someone's using cheats or similar banned external tools in-game, effectively a single-run Anticheat scanner.

As such - these programs execute numerous intrusive scans on a users computer, while being deliberately very vague of what they data collect and why.

Additionally, as these programs are for (terrible) Admins to "check if a user is cheating", they are given to the user under duress - as users will be threatened with a permanent ban from the server they were playing on if they refuse.

Furthermore, these users are usually quite young and **do not understand the issue of running random executables on their personal computer** (see the current plague of malware on Discord presently).

When this point was brought up to them, they reacted aggressively and attacked us for criticising this practice. We think that it is unfair that users can be banned for not wanting to run this invasive software.

I (Whanos/protocol) also attempted to disclose this exploit to the CEO in private before disclosing it publicly - to allow ample time for the developers to patch it, but they brushed me off, saying that it's not a bug (Security-Hole as a Service) - and then banning me from their discord server.

To read our frankly, unprofessional experiences with the staff team of this company, and to see the company's appalling response to us disclosing this exploit to them, read the section titled "The Aftermath", positioned after the exploit explanation.

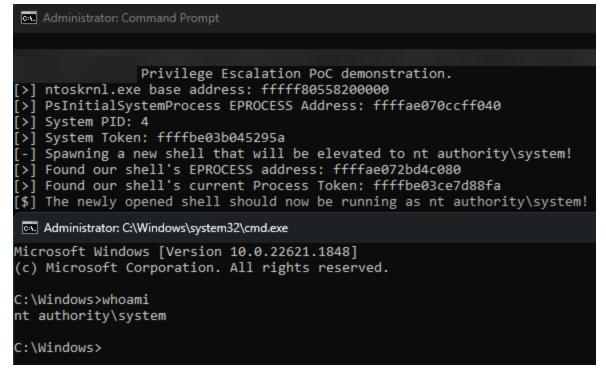
We strongly recommend reading it after you finish reading the first section. Thanks!

The Bug

echo-free.exe - their client app, deploys a Kernel driver named echo_driver.sys to a newly generated folder in %TEMP%. This driver appears to be used mostly to scan and copy target processes memory so it can be analysed later to "check for cheats" (glorified string-searching tool...)

Unfortunately, this gaping security hole of a driver has no access controls on what programs can access it, making it trivial to abuse for all manners of exploits on the system.

Simply by using the following series of IOCTL codes, a local attacker can control the driver to Read and Write memory on the system. We abuse this in our PoC to read the Kernel's EPROCESS/KPROCESS block in memory, and then perform Access Token Theft using the driver - copying it into a newly spawned shell of ours, which immediately escalates it's privileges to nt authority\system (Highest system permissions).



Uh oh.

The Attack

- Firstly, deploy the driver using sc create EchoDrv binpath=C:\PathToDriver.sys type= kernel && sc start EchoDrv.
- Next, get a handle to the driver, which uses device path \\\\.\\EchoDrv.
- Now execute IOCTL code 0x9e6a0594 to bypass an internal check shown later.

// Yes, this buffer seems useless - but without it the driver BSOD's the PC.
 // Create a buffer to store useless data (we don't care about it)
 void* buf = (void*)malloc(4096);

Code Example

Then use IOCTL code 0xe6224248, this returns a HANDLE to the provided PID - which the driver uses as it's shoddy "Access Control". Set the PID to the exploiting program.

// The data struct the driver is expecting
 struct k_get_handle {
 DWORD pid;
 ACCESS_MASK access;
 HANDLE handle;
 };
 k_get_handle param{};
 // Set the PID and access we want.
 param.pid = GetCurrentProcessId();
 param.access = GENERIC_ALL;
 // Call the driver
DeviceIoControl(hDevice, 0xe6224248, ¶m, sizeof(param), ¶m, sizeof(param), NULL,
 NULL);
 // Return the HANDLE. We'll need it later in all calls.
 return param.handle;

Code Example

Finally - you can use IOCTL code 0x60a26124 to make the driver execute MmCopyVirtualMemory on your given arguments, allowing your arbitrary Read/Write.

// Data structure struct k_param_readmem { HANDLE targetProcess; void* fromAddress; void* toAddress; size_t length; void* padding; uint32_t returnCode; }; // Here is a simple read memory driver we use extensively in this PoC. BOOL read_memory_raw(void* address, void* buf, size_t len, HANDLE targetProcess) { k_param_readmem req{}; req.fromAddress = (void*)address; req.length = len; req.targetProcess = targetProcess; req.toAddress = (void*)buf; BOOL success = DeviceIoControl(hDevice, 0x60a26124, &req, sizeof(k_param_readmem), &req, sizeof(k_param_readmem), NULL, NULL); return success; } // An example using the above function could be something like this // Get the PID of the System DWORD systemPID; Driver.read_memory_raw((void *) (PsInitialSystemProcessEPROCESS + PIDOffset), &systemPID, sizeof(systemPID), processHandle);

Code Example

One thing to note is that the driver does not have a "write" function, but you can simply flip the to and from address parameters to "read" your data buffer into another program just fine.

Stop and remove the driver from your system by executing sc stop EchoDrv && sc delete EchoDrv.

Why This Works

The first IOCTL calls this function, which we seems to sets the output buffer for some internal BCrypt operations we frankly do not care about. Without this call the driver does not listen our commands.

A simplified version of the BCrypt buffer IRP Handler.

The next IOCTL looks up the PEPROCESS data of our given process' PID and stores it internally - then returns a HANDLE which much be provided in all subsequent requests. This is the driver's "Access Control" - which is frankly, awful.

```
if (IOCTLCode == 0xe6224248) {
                          // Shared IRP data buffer
   ProgramPIDStruct = *(k_get_handle)IRP->AssociatedBuffer.SystemBuffer;
                             OurProcess = NULL;
NTSTATUS status = PsLookupProcessByProcessId(*ProgramPIDStruct,&OurProcess);
                          if (NT_SUCCESS(status)) {
        status = ObOpenObjectByPointer(OurProcess, 0, 0, ProgramPIDStruct[1]);
                              if (NT_SUCCESS(status) {
                                  if (OurProcess != NULL) {
                                  ObfDereferenceObject(OurProcess);
                                              }
                          // Set our HANDLE in shared buffer struct
                         *(HANDLE)ProgramPIDStruct = InternalHandle;
                                          // Unused
                          *(undefined *)(ProgramPIDStruct + 4) = 1;
                                          }
                                      }
                                  // Unused
                        ProgramPIDStruct[5] = 0x1001;
                                  }
```

Set PID IRP handler.

Finally, we can use the driver's Copy Memory IOCTL to do whatever we want with memory. Our parameters are directly fed into a CopyMemory function - which basically just wraps MmCopyVirtualMemory.

```
if (IOCTLCode == 0x60a26124) {
                    IRPBuffer = *(HANDLE)IRP->AssociatedBuffer.SystemBuffer;
                                        OurProcess = NULL;
                            // Check driver has access to given HANDLE
        NTSTATUS status = ObReferenceObjectByHandle( * IRPBuffer, 0, *(POBJECT_TYPE * )
                          PsProcessType_exref, '\0', & OurProcess,
                                  (POBJECT_HANDLE_INFORMATION) 0x0);
                                    if (NT_SUCCESS(status)) {
                                // Call CopyMemory function with our parameter
         status = CopyMemory(OurProcess, IRPBuffer[1], (PVOID * ) IRPBuffer[2], (size_t * )
                                        IRPBuffer[3],
                                        (PSIZE_T)(IRPBuffer + 4));
                                            // NT_SUCCESS
                                       if (NT_SUCCESS(status) {
                                                  // Set Return Code
                                          *(IRPBuffer + 5) = 1;
                                                  }
                                                }
                                    if (OurProcess != NULL) {
                                  ObfDereferenceObject(OurProcess);
                                                }
                                              // Unused
                     *(undefined4 * )((longlong) IRPBuffer + 0x2c) = 0x1002;
                                          UVar5 = 0x30;
                                       goto LAB_140001b03;
                                              }
                                The Read memory IRP handler.
NTSTATUS CopyMemory(PEPROCESS TargetProcess, void * FromAddress, PVOID * ToAddress, size_t *
                              BufferSize, PSIZE_T BytesCopied)
                                              {
                                         NTSTATUS status;
                                       PEPROCESS ToProcess;
                                         uint StatusCode;
                                ToProcess = IoGetCurrentProcess();
         status = MmCopyVirtualMemory(TargetProcess, FromAddress, ToProcess, ToAddress,
                                        BufferSize, 0,
                                            BytesCopied);
                                         StatusCode = 0;
                              // 0xC0000022 - STATUS_ACCESS_DENIED
                                    if (!NT_SUCCESS(status)) {
                                       StatusCode = 0xc0000022;
                                                }
                                   return (NTSTATUS)StatusCode;
                                              }
```

CopyMemory function. Basically just a MmCopyVirtualMemory wrapper.

Specifically, **MmCopyVirtualMemory** is an undocumented Windows API function which allows a Driver to copy the Virtual memory of a given process.

Also, the function is being executed at Kernel level - indicated by parameter 0 in the call above - which is the same as KPROCESSOR_MODE_KERNEL!

In short, this means our exploit allows direct access to a Kernel mode memory context via simple IO requests from user-mode.

As you can see, the complete lack of access control or validation causes this driver to become effectively - A "Security-Hole As A Service".

Extra Driver Info

- The driver was built on June 18th 2021, so we can presume that **all** client program versions from that point onwards are vulnerable.
- The vulnerable driver's SHA256 hash is ea3c5569405ed02ec24298534a983bcb5de113c18bc3fd01a4dd0b5839cd17b9.
- The vulnerable driver's MD5 hash is 187ddca26d119573223cf0a32ba55a61.

The Uses

There are several uses for this exploit - having Kernel level memory access to anything on the system is very dangerous and abusable!

Privilege Escalation

Currently in the GitHub repository there is a working <u>Privilege Escalation attack</u> which allows an attacking process to make any process run at <u>nt</u> <u>authority</u>system privileges. This is dangerous because this has more permissions than any other user on the system, which could be easily used by malware to cause much more damage!

Administrator: Command Prompt			
rivilege Name	Description	State	
eIncreaseQuotaPrivilege	Adjust memory quotas for a process	Disabled	
eSecurityPrivilege	Manage auditing and security log	Disabled	
eTakeOwnershipPrivilege	Take ownership of files or other objects	Disabled	
eLoadDriverPrivilege	Load and unload device drivers	Disabled	
eSystemProfilePrivilege	Profile system performance	Disabled	
eSystemtimePrivilege	Change the system time	Disabled	
eProfileSingleProcessPrivilege	Profile single process	Disabled	
eIncreaseBasePriorityPrivilege	Increase scheduling priority	Disabled	
eCreatePagefilePrivilege	Create a pagefile	Disabled	
eBackupPrivilege	Back up files and directories	Disabled	
eRestorePrivilege	Restore files and directories	Disabled	
eShutdownPrivilege	Shut down the system	Disabled	
eDebugPrivilege	Debug programs	Disabled	
eSystemEnvironmentPrivilege	Modify firmware environment values	Disabled	
eChangeNotifyPrivilege	Bypass traverse checking	Enabled	
eRemoteShutdownPrivilege	Force shutdown from a remote system	Disabled	
eUndockPrivilege	Remove computer from docking station	Disabled	
eManageVolumePrivilege	Perform volume maintenance tasks	Disabled	
eImpersonatePrivilege	Impersonate a client after authentication	Enabled	
eCreateGlobalPrivilege	Create global objects	Enabled	
eIncreaseWorkingSetPrivilege	Increase a process working set	Disabled	
eTimeZonePrivilege	Change the time zone	Disabled	
eCreateSymbolicLinkPrivilege	Create symbolic links	Disabled	
	ilege Obtain an impersonation token for another user in the sam		

The default token privileges of a process running as a regular administrator.

Administrator: C:\Windows\system32\cmd.exe			
:\Windows≻whoami /priv			
RIVILEGES INFORMATION			
Privilege Name	Description	State	
eCreateTokenPrivilege	Create a token object	Disabled	
eAssignPrimaryTokenPrivilege	Replace a process level token	Disabled	
eLockMemoryPrivilege	Lock pages in memory	Enabled	
eIncreaseQuotaPrivilege	Adjust memory quotas for a process	Disabled	
eTcbPrivilege	Act as part of the operating system	Enabled	
eSecurityPrivilege eTakeOwnershipPrivilege	Manage auditing and security log	Disabled Disabled	
	Take ownership of files or other objects Load and unload device drivers		
eLoadDriverPrivilege		Disabled Enabled	
eSystemProfilePrivilege	Profile system performance		
eSystemtimePrivilege	Change the system time	Disabled	
eProfileSingleProcessPrivilege	Profile single process	Enabled	
IncreaseBasePriorityPrivilege	Increase scheduling priority	Enabled	
CreatePagefilePrivilege	Create a pagefile	Enabled Enabled	
eCreatePermanentPrivilege	Create permanent shared objects	Enabled Disabled	
BackupPrivilege	Back up files and directories Restore files and directories	Disabled	
eRestorePrivilege ShutdownPrivilege			
	Shut down the system	Disabled	
DebugPrivilege	Debug programs	Enabled	
AuditPrivilege	Generate security audits	Enabled	
eSystemEnvironmentPrivilege	Modify firmware environment values	Disabled	
ChangeNotifyPrivilege	Bypass traverse checking	Enabled	
eUndockPrivilege	Remove computer from docking station Perform volume maintenance tasks	Disabled	
ManageVolumePrivilege		Disabled	
ImpersonatePrivilege	Impersonate a client after authentication	Enabled	
CreateGlobalPrivilege	Create global objects	Enabled	
eTrustedCredManAccessPrivilege	Access Credential Manager as a trusted caller	Disabled	
eRelabelPrivilege	Modify an object label	Disabled	
eIncreaseWorkingSetPrivilege	Increase a process working set	Enabled Enabled	
TimeZonePrivilege	Change the time zone	Enabled	
eCreateSymbolicLinkPrivilege	Create symbolic links		
eDelegateSessionUserImpersonatePrivi	lege Obtain an impersonation token for another user in the sa	me session Enabled	
:\Windows≻whoami			
t authority\system			

The default token privileges of a process running at nt authority\system - notice how many more privileges it has!

Cheating

Additionally, this exploit can be (and has been) extensively used for Cheating in video games - it turns out that this driver was seemingly **whitelisted** by Easy Anti Cheat (EAC) - one of the most popular commercial Anticheat providers - allowing cheaters to trivially cheat in games protected by it!

This is due to the fact that back in ~May 2022, hundreds of echo's own users were banned by EAC in series of large ban waves - due to echo's methodology of mass-memory scanning all programs on a user's computer (a really **big** no-no for all Anticheats!).



Josh 15/05/2022 17:19

👗 🗹 @everyone

- Emergency Incident: EAC False Bans

Hi all, hundreds were falsely banned and recently unbanned due to EAC flagging our tool. We now have enough reason to believe it's now safe to scan with Echo while Rust is open.

Latest Developments

05/15/2022

We've opened a ticket with EAC describing and providing as much information as we possibly can, to help them rectify their false bans. I want to make it very clear that Echo is not at fault for causing these bans, our software **DOES NOT**:

- Access Rust game files or memory in any way, shape or form.
- Send any automated mouse or keyboard movements.
- Render any graphics overlaying any games.

05/15/2022

We **DO NOT** currently believe it's related to our driver, or kernel windows artefact reading. Updating our software binaries did not cause this issue, as we haven't for several weeks due to remote detection adding capabilities.

05/15/2022

We've assessed the possibility of someone setting their custom theme to be cheat related, then reported their customized exe to EAC as a likelihood. In response to this, we've tightened rules on custom theme imagery and text.

05/16/2022


Happy to announce it seems that **all of the bans have been reversed**, I believe it's now safe to run too however waiting for response from EAC before confirming.

05/16/2022

After testing we have enough reason to believe that it's not flagging EAC anymore whatsoever.

05/16/2022 @everyone

I think we can now confidently say that Rust has reversed all of the Echo-related false bans and that our software no-longer flags and is completely safe to use with Rust open. (edited)

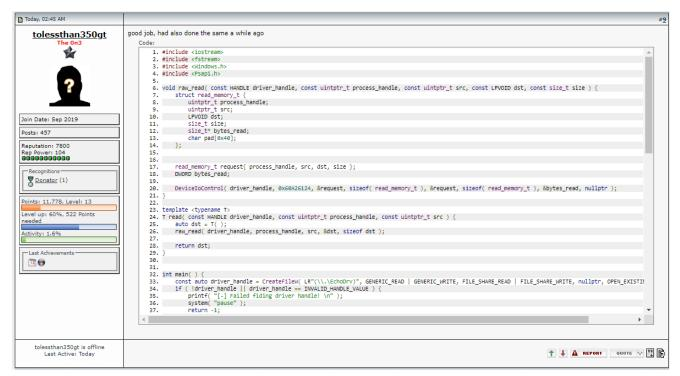


discussion - Emergency Incident EAC False Bans 50+ Messages > There are no recent messages in this thread.

The Discord announcement made by the CEO (Josh) upon finding out about the ban waves.

Somehow, echo managed to convince EAC to unban all the users affected by this - and seemingly whitelist their driver from being detected - all the whilst not patching the arbitrary memory Read/Write exploit described above!

In fact, after speaking with some cheater developers about this - some were abusing this to cheat in games such as Rust for almost a year prior to this writeup!



Reply from "tolessthan350gt", a highly reputed user on UnknownCheats - a popular cheating forum, demonstrating a similar exploit method to the one in this writeup, allowing them to cheat in any EAC protected game mostly scot-free!

Reputable	e cheat developer		
Me and	along with	have known about this thing for almost	
a year now we've just kept it as our little inside joke pretty much			

Another cheat developer discussing their usage of echo's driver exploit for cheating.

That's the end of the exploit writeup!

What follows documents the abuse I (Whanos/Protocol) received from the echo.ac staff team and friends. Have a read.

The Aftermath

First and foremost: Please do **not** harass anyone mentioned in this document. While some people might've gone too far in some aspects - harassment is **not** okay. Do not stoop to that level - thanks.

Echo and Data

Echo.ac is pretty quiet about the data it collects and why. Their own ToS on their website and scanning app does **not** tell us *what* data is scanned and what exactly they will do with it.

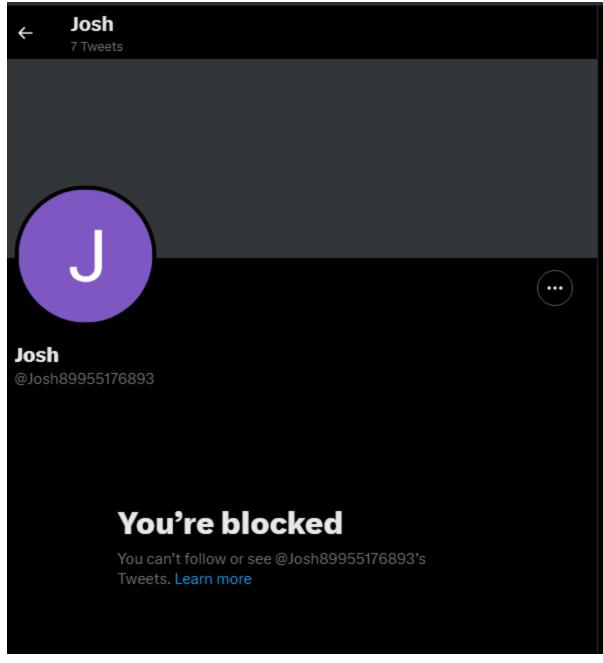
ToS archived as of writing (~29th of June 2023):

- Website Screenshot 1: Screenshot
- Website Screenshot 2: Screenshot

Update 15/07/2023: As requested by Josh on his alt (that he has me blocked me on already), I have removed the statement saying the in app privacy policy is the same as the website's.

More Replies						
J	Josh @Josh89955176893 · 16h ···· For example, he's intentionally not included full screenshots of the in-app privacy policy and claimed falsely that it's the same as the site privacy policy.					
			functionalities banies are malio		Echo, and many	
	Q 1	ţĴ	\odot	ı l ıl 34	Ţ	
Josh @Josh89955176893 · 16h Take this "cyber security student" with a pinch of salt. Maybe wor until he actually knows what he's talking about rather than spout claims and risking defamation lawsuits.					-	* 00
	Q 1	t⊋	\bigcirc	ı 1 32	Ţ	
zcomputerwiz @zComputerWiz · 13h Does the privilege escalation proof of concept work? If so, it would seen that you are the one with the issues here, making personal attacks and harassment campaign instead of addressing the claim. Incredibly unprofessional, especially for one claiming the title of 'CEO'.					onal attacks and a Incredibly	•
	Q	t⊋	♡ 1	ı ₁ 14	<u>۲</u>	

Sure Josh, I can remove this part for you. Doesn't change anything else about the writeup though.



Am I really that scary Josh? You are so scared of talking to me you'd rather DDoS me and block me on your alts to talk behind my back!

There are only 2 hints we get as to the data that they collect.

First are the result pages people publicly share in their discord. An example of which can be found <u>here</u>.

Not much information can really be extrapolated from here, unfortunately.

(Screenshots, in case they delete this scan):

- Part One
- <u>Part Two</u>
- Part Three

Second, the policy that they publish.

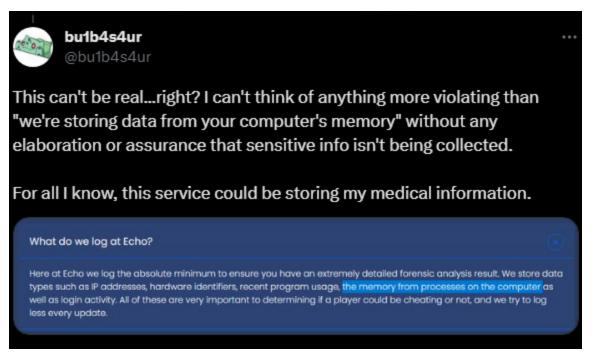
This policy is supposed to provide some transparency as to what data echo collects. It is assumed that, for ethical reasons if nothing else - a rough outline to the methods used to collect data are stated. Unfortunately, this policy is not trustworthy.

This is because Echo has changed is policy regarding what they collect after the following interactions.

Note that they still collect this data, they just don't tell their users anymore.

They aren't being open as to what information they collect, and are clearly happy to hide things from their policy if it helps them evade criticism!

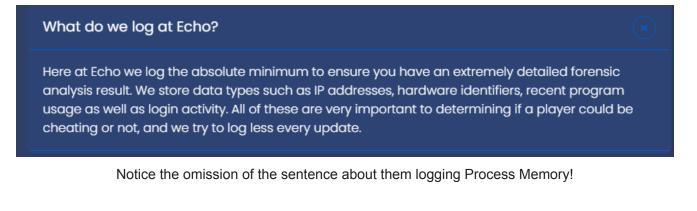
Consider the following tweet.



A very wise thing to ask!

Since Bulbasaur's tweet was posted, they removed the line in their website about storing the memory of processes on the computer, but yet they still do it!

After that tweet, they updated their "What do we log" FAQ:



How shady.

My Initial Contact

On the 24th of May 2023, I (protocol/Whanos) published a tweet to my personal Twitter account (@WindowsKernel) - sharing my concerns with Echo.AC, as well as sharing a tria.ge link, which reported suspicious behaviour from the Echo.AC client.

please do not run random "screensharing tools" cause a Minecraft server admin wants to check if ur cheating 💀 💀

specifically talking about <u>@echodotac</u>, a "screensharing tool" that scans your computer to "detect cheats". Why would a scanning tool need to load a kernel driver? <u>pic.twitter.com/5tAc31GsYE</u>

— i am eating your IOCTLs (@WindowsKernel) May 24, 2023

My tweet. Archived screenshot: https://cdn.gls.cx/5c91602e6d41fec2

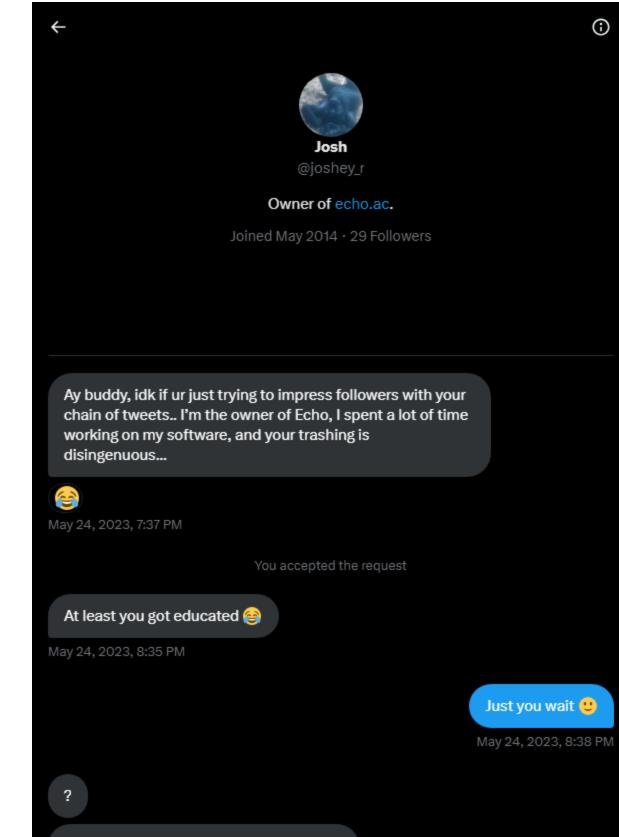
My tweet - albeit being a bit debatably sensationalised - didn't contain anything untrue, and was more of a general warning to not execute applications random server Admins want you to run on your PC.

At the time, my tweet only had interactions from my own followers - as I mostly post about cybersecurity to a relatively small audience.

However - shortly after it was posted, the CEO of the company behind Echo.AC - Josh, and some developers and associates of Echo.AC responded with what could frankly only be described as hate-mail and bullying.

Most of these replies are still viewable on the original tweet, but as a precaution I screenshotted them for posterity.

Firstly, I received this DM from Josh, the CEO.

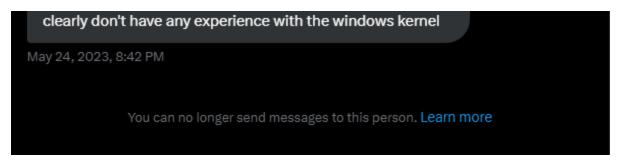


Are you a cheat developer or something?

May 24, 2023, 8:38 PM

I find it funny that your name is "WindowsKernel" but you

(;)

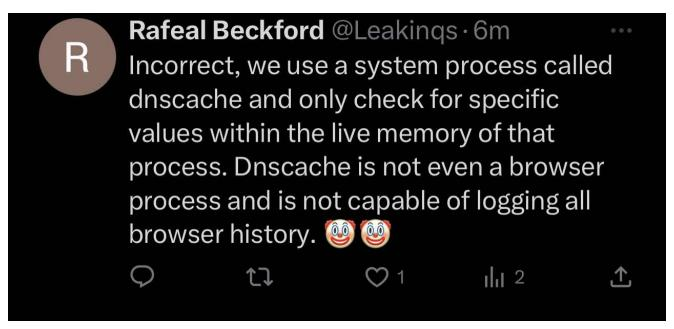


Honestly a pretty childish thing to receive from the legal CEO of a registered company.

I also received a frankly asinine amount of hate-mail replies from users that **never followed me beforehand!**, meaning that they were sent to my tweet by other users.



This user develops his own tool, similar to echo.ac.



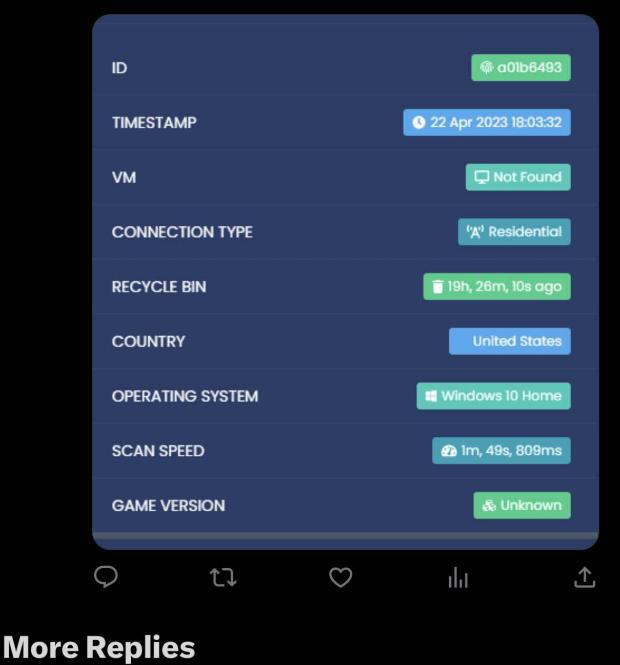
Blatant lies from a developer for echo.



Aceous @AceØus · 19s

Hi there I'd like to shine some light and how the tool actually works before you say we are just malware.

The tool checks BIOS information for the following parts of the scan:





CoronaVFX @CoronaVfx · 49s

Can't tell if your joking or not Imfao, it's a screensharing tool, obviously it's gonna take relevant data that could determine if the victim is cheating. This is the most stupidest post I've ever seen... LOL, every



This account was inactive for years, and made its first replies ever to me. Totally not a developer's alt!



This user owns his own tool, similar to echo. Also, I think I know more about the Kernel than you, thanks!

One of them even called me the r-slur (Censored here). Great.

	ong · 25m are braindead, i do atement, please dor		•••• where to start to do more research in
Q	17	♡ 2	٢

This account was inactive since 2018, till my tweet was posted. Totally not an alt!

You submitted a report for abusive behavior

View Rule

This Tweet violated the Twitter Rules. Learn more

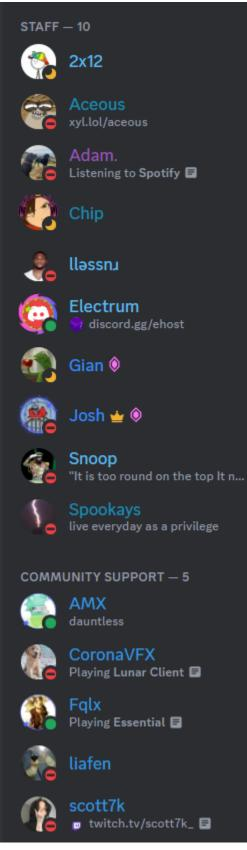
VIOLATION FOUND

We locked @azhitsthebong's account for breaking our abusive behavior rule. We found they broke our abusive behavior rule through different reports we received about their behavior.

They can't Tweet, Retweet, or Like content, and we'll ask them to remove the reported content if they want to regain full access to their account. Your safety is important to us. If they break our rules again, we'll respond with a more severe action, like suspension.

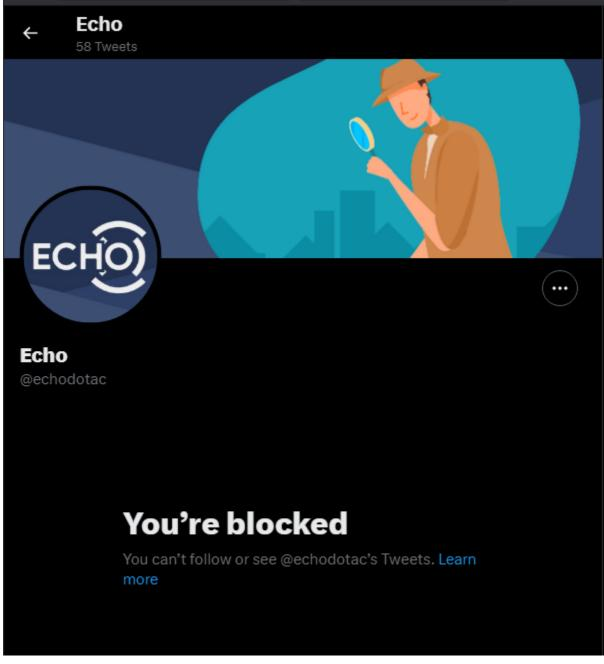
We appreciate you taking the time to submit a report and helping keep Twitter safe for everyone.

At least Twitter support worked decently fast.



A screenshot of some of the users that are on their staff team and community support team, so you can compare names easier.

After this, I was blocked by the company's official Twitter account. Great response!



Whatever will I do!

The Disclosure Attempt

Steeled by this insane series of interactions, my friends and I (credited at the top) started digging into their driver to look for vulnerabilities.

Unsurprisingly, it was trivial to discover the exploit, considering the visible lack of Kernel driver knowledge. It's basically just a copy-pasted Cheat Driver.

After we found the bug, we started preparing this writeup - and in the meantime I wanted to responsibly let the CEO know about the bug, so they can fix it before we release the writeup. Shockingly, they brushed it off as it not being an vulnerability, and passive-aggressively mocked me, before banning me. Lovely!

My conversation with the CEO follows, dated the 29th of June, 2023.





protocol Today at 22:45 Hello



Josh Today at 22:45 What's up?



protocol Today at 22:45 Do you represent echo.ac? I would like to share my findings.

ھ



Josh Today at 22:45 Yeah

Go ahead, please



protocol Today at 22:46

The kernel driver used by echo.ac, echo_driver.sys has multiple vulnerabilities, allowing arbitrary reading of process memory from usermode

Specifically, IOCTL code 0x60a26124 allows arbitrary calls to MmCopyVirtualMemory



Josh Today at 22:48

yes but you need to load the driver, and pass a check. But there's many drivers that offer this functionality such as process hacker's driver



protocol Today at 22:48

A full writeup is being written as we speak, but I am happy to demonstrate it with proof of concept code and explaining how we found it



Josh Today at 22:48

there's no security vulnerability, it's a common component of kernel level memory scanning software



protocol Today at 22:49

Our proof of concept bypasses whatever checks you had, and allows any program to execute these calls on programs. You need to secure these endpoints, as these **are vulnerabilities**. There are many such examples with CVEs on https://www.loldrivers.io/ //WONTFIX Security-Hole As A Service



1 new message since 22:55



Mark as Read 📮



protocol Today at 22:49

Our proof of concept bypasses whatever checks you had, and allows any program to execute these calls on programs. You need to secure these endpoints, as these **are vulnerabilities**. There are many such examples with CVEs on https://www.loldrivers.io/

LOLDrivers



Josh Today at 22:50 https://www.loldrivers.io/drivers/edd29861-6984-4dbe-8e7c-22e9b6cf68d0/?guery=processhacker

edd29861-6984-4dbe-8e7c-22e9b6cf68d0

krpocesshacker.sys Description krpocesshacker.sys is a vulnerable driver and more information will be added as found. UUID: edd29861-6984-4dbe-8e7c-22e9b6cf68d0 Created: 2023-01-09 Author: Michael Haag Acknowledgement: | Download This download link contains the vulnerable driver! Commands sc.exe create krpocesshacker.sys binPath=C:\windows\temp\...



protocol Today at 22:50

Anyone can load the driver with sc create EchoDrv binpath= C:\echo_driver.sys type= kernel and abuse it for arbitrary kernel level memory reads. A CVE has been filed for this.



Josh Today at 22:51

but I believe you need administrator privileges to perform this command



protocol Today at 22:52

This does not lessen the vulnerability, even if you require Local access to the computer. CVEs and write-ups have been filed for less dangerous vulnerabilities before, an example of which can be found here https://cve.mitre.org/cgi-bin/cvename.cgi?name=CVE-2017-9769



Josh Today at 22:53 do you have a proposed solution? it seems common place

are these websites UK based?



protocol Today at 22:54

There are numerous examples of access control on IOCTL functions, you can check Windows' blog https://learn.microsoft.com/en-us/windowshardware/drivers/portable/access-control https://learn.microsoft.com/en-us/windowshardware/drivers/driversecurity/windows-security-model

How do you not know about CVEs as an Anticheat company's CEO?



protocol Today at 22:54

There are numerous examples of access control on IOCTL functions, you can check Windows' blog https://learn.microsoft.com/en-us/windowshardware/drivers/portable/access-control https://learn.microsoft.com/en-us/windowshardware/drivers/driversecurity/windows-security-model



Josh Today at 22:54 It's also not even signed by us microsoft signed it

SO

we sent them the code if I remember correctly, and passed it it does a check before reading process memory, so I think it's secure



protocol Today at 22:57

So, just to confirm - do you **not** consider this a vulnerability/bug to fix?



Josh Today at 22:57

if what your telling me is true, then it's an issue you should take up with microsoft and we'll take action if they revoke the certificate because we have fallback



@protocol So, just to confirm - do you not consider this a vulnerability/bu Josh Today at 22:58

I wrote a check and to my knowledge it's secure

and Microsoft confirmed and verified the code

so idk if I'll continue wasting my time? not sure what else there is to say really



protocol Today at 22:59

Thank you. I will send you the link to the writeup when it's finished. Have a good day.

It's still your code buddy.



🕼 @protocol So, just to confirm - do you **not** consider this a vulnerability/bug to fix?

Josh Today at 22:58

I wrote a check and to my knowledge it's secure and Microsoft confirmed and verified the code so idk if I'll continue wasting my time? not sure what else there is to say really



protocol Today at 22:59 Thank you. I will send you the link to the writeup when it's finished. Have a good day.



Josh Today at 23:01 what website

https://www.loldrivers.io/ ?

LOLDrivers



protocol Today at 23:02 The proof of concept code and full writeup detailing how we got there



Josh Today at 23:03 looks fishy bro

what's the purpose? do ppl get entertained by reading this stuff or?



protocol Today at 23:04

Documenting vulnerabilities and proof of concept code in the hopes that A) it gets fixed, and B) People understand it better



Josh Today at 23:06

it seems what you consider vulnerable and microsoft consider vulnerable are two different things

I think I'm gonna trust microsoft on this one 😂



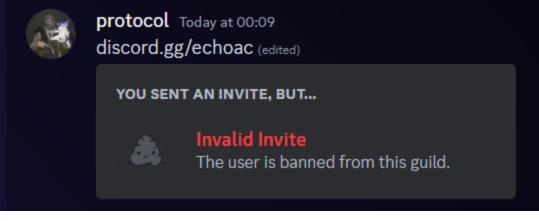
protocol Today at 23:06 Thank you for your input.

At this point I honestly gave up. He evidently doesn't care.

<image/>	• •
Josh josh3837 User Info Mutual Servers Mutual Friends	
ABOUT ME Developer & Owner of https://echo.ac/ Buy @ https://dash.echo.ac/purchase My DMs are NOT for Echo support. If you need help, reach out via https://help.echo.ac/. DISCORD MEMBER SINCE Oct 15, 2017 NOTE Click to add a note	

A screenshot of his profile, for context.

After this, I was banned from their Discord for the crime of attempting to responsibly report a vulnerability... lol?



Awesome damage control!

Overall, this entire situation is **very** damaging to your reputation.

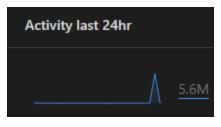
How would your users feel if they realise that actual real issues in *your* own product is met with abuse and ignorance? - you should know better, Josh, especially as you are the **CEO** of an Anticheat company - which **requires the trust of your users** to exist!

Fin - Thanks for reading!

Contact me here.



Update #2: He tried to DDoS me lol Very professional of you Josh!



Unfortunately, Cloudflare blocked your attacks...Sorry!

Top Traffic Countries / Regions Previous 24 hours	
Country / Region	Traffic
United States	3,030,246
Russian Federation	1,530,572
Indonesia	1,016,188
Japan	788,183
Germany	783,379
	Help 🕨

Interesting botnet.